

## Grammar PRACTICE BOOK





В

#### The **McGraw**·**Hill** Companies



Published by Macmillan/McGraw-Hill, of McGraw-Hill Education, a division of The McGraw-Hill Companies, Inc., Two Penn Plaza, New York, New York 10121.

Copyright © by Macmillan/McGraw-Hill. All rights reserved. No part of this publication may be reproduced or distributed in any form or by any means, or stored in a database or retrieval system, without the prior written consent of The McGraw-Hill Companies, Inc., including, but not limited to, network storage or transmission, or broadcast for distance learning.

Printed in the United States of America

## **Contents**

#### **Unit I • Our World**

| New Beginnings<br>First Day Jitters                      | What Is a Sentence?. I Statements and Questions  |
|--|--|
| Keeping in Touch  Dear Juno                              | Commands.7Exclamations.8Mechanics.9Proofreading.10Test: Commands and Exclamations.11Review: Commands and Exclamations.12   |
| Building Communities Time For Kids: Whose Habitat Is It? | Subjects       13         Subjects       14         Mechanics       15         Proofreading       16         Test: Subjects       17         Review: Subjects       18         |
| Antarctic Life Penguin Chick                             | Predicates       19         Predicates       20         Mechanics       21         Proofreading       22         Test: Predicates       23         Review: Predicates       24 |
| People and Their Pets The Perfect Pet                    | Sentence Combining and Compound Sentences  |
| Unit Review  | 31, 32   |

#### Unit 2 • Investigations

| Putting on a         | Common and Proper Nouns  |      |
|----------------------|--|------|
| Performance          | Proper Nouns   |      |
| The Strongest One    | Mechanics  |      |
|                      | Proofreading   |      |
|                      | Test: Common and Proper Nouns  |      |
|                      | Review: Common and Proper Nouns  | .38  |
| Wolves               | Singular and Plural Nouns  | .39  |
| Wolf!                | Plural Nouns   |      |
|                      | Mechanics  | 41   |
|                      | Proofreading   | 42   |
|                      | Test: Singular and Plural Nouns  | 43   |
|                      | Review: Singular and Plural Nouns  | , 41 |
| Past, Present,       | Irregular Plural Nouns   | 45   |
| and Future           | More Irregular Plural Nouns  |      |
| Time for Kids:       | Mechanics  |      |
| What's in Store      | Proofreading   |      |
| for the Future?      | Test: Irregular Plural Nouns   |      |
|                      | Review: Irregular Plural Nouns   |      |
| Out in Space         | Singular Possessive Nouns  | 5    |
| The Planets in Our   | Plural Possessive Nouns  |      |
| Solar System         | Mechanics  |      |
| Coldi Cysiciii       | Proofreading   |      |
|                      | Test: Possessive Nouns   |      |
|                      | Review: Possessive Nouns   |      |
|                      | The view of decedence require a series of the series of th |      |
| Being a Writer       | Combining Subjects   | 57   |
| Author: A True Story | Combining Subjects and Objects   | .58  |
| ,                    | Mechanics  |      |
|                      | Proofreading   |      |
|                      | Test: Combining Sentences with Nouns   |      |
|                      | Review: Combining Sentences with Nouns   |      |
| Unit Review          | 63   | ٨L   |

# ◎ Macmillan/McGraw-Hill

#### Unit 3 • Discoveries

| Food Around the World Stone Soup                           | Action Verbs       65         Action Verbs       66         Mechanics       67         Proofreading       68         Test: Action Verbs       69         Review: Action Verbs       70                             |
|--|--|
| Solving Riddles One Riddle, One Answer                     | Present-Tense Verbs       71         Present-Tense Verbs       72         Mechanics       73         Proofreading       74         Test: Present-Tense Verbs       75         Review: Present-Tense Verbs       76 |
| Ecosystems in Balance Time For Kids: Saving the Sand Dunes | Past-Tense Verbs       77         Past-Tense Verbs       78         Mechanics       79         Proofreading       80         Test: Past-Tense Verbs       81         Review: Past-Tense Verbs       82             |
| Making Journeys The Jones Family Express                   | Future-Tense Verbs   |
| The Art of Illustrating What Do Illustrators Do?           | Sentence Combining with Verbs  |
| Unit Review  |  |

#### Unit 4 • Determination

| What's Cooking?        | The Verb <i>Have</i> and <i>Do</i>               |          |
|------------------------|--|----------|
| Cook-a-Doodle-Doo!     | The Verb <i>Be</i>                               |          |
|                        | Mechanics  |          |
|                        | Proofreading                                     |          |
|                        | Test: The Verbs Have, Do, and Be                 |          |
|                        | Review: The Verbs <i>Have, Do,</i> and <i>Be</i> | 102      |
| Getting Along          | Linking Verbs                                    | 103      |
| Seven Spools of Thread | Linking Verbs                                    |          |
| •                      | Mechanics  |          |
|                        | Proofreading                                     | 106      |
|                        | Test: Linking Verbs                              | 107      |
|                        | Review: Linking Verbs                            | 108      |
| Protecting Our Natural | Helping Verbs                                    | 100      |
| Resources              | Helping Verbs                                    |          |
| Time For Kids:         | Mechanics  |          |
| Washington Weed        | Proofreading                                     |          |
| Whackers               | Test: Helping Verbs                              |          |
|                        | Review: Helping Verbs                            |          |
| Getting Involved       | Irregular Verbs                                  | 115      |
| Here's My Dollar       | Irregular Verbs                                  |          |
| Tiere 3 My Bondi       | Mechanics  |          |
|                        | Proofreading                                     |          |
|                        | Test: Irregular Verbs                            |          |
|                        | Review: Irregular Verbs                          |          |
| A Place of My Own      | Contractions                                     | 121      |
| My Very Own Room       | Contractions                                     |          |
| my very Own Hoom       | Mechanics  |          |
|                        | Proofreading                                     |          |
|                        | Test: Contractions                               |          |
|                        | Review: Contractions                             |          |
| Unit Daview            |  | 107 100  |
| Unit Review            |  | 141, 140 |

# © Macmillan/McGraw-Hill

#### Unit 5 • Challenges

| Making Money<br>Boom Town                     | Singular Pronouns       129         Plural Pronouns       130         Mechanics       131         Proofreading       132         Test: Pronouns       133         Review: Pronouns       134 |
|---|--|
| Making a Difference<br>Beatrice's Goat        | Subject Pronouns135Object Pronouns136Mechanics137Proofreading138Test: Subject and Object Pronouns139Review: Subject and Object Pronouns140   |
| In Motion Time For Kids: A Carousel of Dreams | Possessive Pronouns141Possessive Pronouns142Mechanics143Proofreading144Test: Possessive Pronouns145Review: Possessive Pronouns146  |
| Heroes The Printer                            | Pronoun-Verb Agreement   |
| Animal Architects Animal Homes                | Pronoun-Verb Contractions153Pronoun-Verb Contractions154Mechanics155Proofreading156Test: Pronoun-Verb Contractions157Review: Pronoun-Verb Contractions158                                    |
| Unit Review                                   |  |

#### **Unit 6 • Achievements**

| Helping Our Neighbors  A Castle on Viola Street           | Adjectives and Articles  | 62<br>63<br>64<br>65  |
|---|--|-----------------------|
| Unusual Animals<br>Wilbur's Boast                         | Adjectives That Compare I Adjectives That Compare I Mechanics I Proofreading I Test: Adjectives That Compare I Review: Adjectives That Compare I   | 68<br>69<br>70<br>171 |
| Good Citizens Time For Kids: An American Hero Flies Again | Adverbs That Tell How       I         Adverbs That Tell How       I         Mechanics       I         Proofreading       I         Test: Adverbs That Tell How       I         Review: Adverbs That Tell How       I | 74<br>75<br>76<br>77  |
| Working Together  Mother to Tigers                        | Adverbs That Tell When   | 80<br>81<br>82<br>83  |
| Raising Butterflies  Home-Grown Butterflies               | Sentence Combining with Adjectives and Adverbs I Sentence Combining with Adjectives and Adverbs I Mechanics  | 86<br>87<br>88<br>89  |
| Unit Review   |  | 92                    |

• A **sentence** is a group of words that tells a complete thought.

• Every sentence begins with a capital letter.

Sentence: Peter looked at the building.

Not a sentence: At the building.

#### Write yes if the words make a sentence. Write no if they do not.

- 1. Peter's family is moving to a new town.
- 2. Went to a new school.
- 3. Peter worries about his first day. \_\_\_\_\_
- 4. Drove him to school. \_\_\_\_\_
- 5. He sits quietly in the car. \_\_\_\_\_
- 6. Unlike his other school. \_\_\_\_\_
- 7. Bigger and newer. \_\_\_\_\_
- 8. Felt lost. \_\_\_\_\_
- 9. Then he saw his classroom.
- **10.** Bright and sunny.
- 11. Made friends.
- 12. Peter had a lot of fun. \_\_\_\_\_
- **13.** Peter's new teacher. \_\_\_\_\_
- **14.** Not nervous. \_\_\_\_\_\_
- 15. He can't wait to go back. \_\_\_\_\_

| Name    |  |  |
|---------|--|--|
| 1401110 |  |  |

Statements and Questions

- A **statement** is a sentence that tells something. It ends with a period.
- A question is a sentence that asks something. It ends with a question mark.

Statement: There are many ways to make new friends.

Question: What do you do to make friends?

Write statement if the sentence tells something. Write question if the sentence asks something. Put the correct end mark at the end of the sentence.

- 1. Meg liked to make new friends \_\_\_\_\_
- 2. She said hello to the new student \_\_\_\_\_
- 3. How would you greet a new student \_\_\_\_\_
- 4. She told him about their school
- **5.** She told him how they had fun \_\_\_\_\_
- **6.** What would you say about your school \_\_\_\_\_
- 7. She showed him around the school \_\_\_\_\_
- 8. Where would you take a new student \_\_\_\_\_
- 9. What would you ask someone new \_\_\_\_\_
- **10.** Do you like to hear about new places \_\_\_\_\_
- **11.** We like our school —
- **12.** What was your school like \_\_\_\_\_
- **13.** We have a lot of fun reading \_\_\_\_\_\_
- **14.** Have fun at your new school \_\_\_\_\_

- Every sentence begins with a capital letter.
- A statement is a sentence that tells something. It ends with a period.
- A question is a sentence that asks something. It ends with a question mark.

Statement: It takes time to learn about a new place.

Question: Do you like going to new places?

After each sentence, write statement or question to identify the kind of sentence it is. Then write the sentence correctly. Use capital letters and end marks.

| 1. | maps can help you find your way         |
|----|---|
| 2. | do you know how to use a map            |
| 3. | you can ask others for help             |
| 4. | can you give me directions              |
| 5. | do you know where I can find Room 3A    |
| 6. | soon you will know your way around      |
| 7. | you will feel right at home             |
| 8. | will you show others how to find places |

| Name    |  |  |  |
|---------|--|--|--|
| 1441110 |  |  |  |

**Proofreading** 

- A **sentence** is a group of words that tells a complete thought.
- A **statement** is sentence that tells something.
- A question is a sentence that asks something.

## Read the description of Carly's first day at camp. Circle the mistakes and rewrite the paragraph.

I woke up early. it was the first day of camp. I didn't know what to expect. Would I know anyone in my group. Would we do things I like to do? Would we swim in the lake or the pool? I had never gone swimming outside before?

The bus was already filled with campers. I looked nervously down the aisle? Then I saw Lisa. she had been on my soccer team. I sat down next to her. Now I didn't even mind the rain. It would be fine because I had a friend with me

| with me. |  |
|----------|--|
|          |  |
|          |  |
|          |  |
|          |  |
|          |  |
|          |  |
|          |  |
|          |  |
|          |  |
|          |  |

| Test: | Statement        |
|-------|------------------|
| and   | <b>Ougetions</b> |

Name\_\_\_\_\_

and Question

- A. Read each group of words. Write sentence if the group of words forms a sentence. Write fragment if it does not form a sentence.
  - 1. I remember my first day of school.
  - 2. Looked strange.
  - 3. Was lost.
  - 4. I know my way around.
  - 5. Have friends.
- B. Decide if the sentence is a statement or a question. Write your answer on the line. Rewrite the sentence using the correct punctuation and capitalization.
  - 6. do you remember your first day of school \_\_\_\_\_
- 7. Maybe you were excited \_\_\_\_\_
- 8. maybe you were scared \_\_\_\_\_
- 9. Do you know anyone in your class \_\_\_\_\_
- 10. did you make new friends \_\_\_\_\_
- 11. It seems long ago now \_\_\_\_\_
- 12. Do you like your new school \_\_\_\_\_

Review: Statements and Questions

- A sentence is a group of words that tells a complete thought.
- A statement is sentence that tells something.
- A question is a sentence that asks something.

#### **Mechanics**

- Begin every sentence with a capital letter.
- End a statement with a period.
- End a question with a question mark.



#### Write each statement or question correctly.

- 1. today Stan went fishing for the first time
- 2. it was a perfect day for fishing
- 3. do you see grandfather's red fishing boat
- 4. they both wore yellow shirts and blue caps
- 5. would Stan catch any fish
- 6. did grandfather remember to bring lunch

Commands and Exclamations

Name\_\_\_\_\_

 A command is a sentence that tells or asks someone to do something. It ends with a period. The word you is understood.

Statement: I read the letter.

Command: Read the letter.

Tell if each sentence is a statement or a command. Then write each sentence correctly.

- 1. check the mail
- 2. i will leave the letters on the table
- 3. listen to this letter
- 4. she will tell me what to write
- 5. bring me an envelope
- 6. John found that address for me
- 7. Tina has stamps
- 8. drop the letter in the mailbox

Commands and Exclamations

• An **exclamation** shows strong feeling. It ends with an exclamation mark.

Sentence: What great news!

Add a word from the box to make each group of words an exclamation. Then write the sentence correctly.

great Hey Look Quick see too What Wow

- 1. \_\_\_\_\_,there's a letter for you
- 2. \_\_\_\_\_ a surprise
- 3. \_\_\_\_\_, open the envelope
- 4. \_\_\_\_\_, it's from Aunt Cara
- **5.** \_\_\_\_\_\_, she has a new puppy
- **6.** That's \_\_\_\_\_
- 7. There's a picture, \_\_\_\_\_
- 8. Let me \_\_\_\_\_

Macmillan/McGraw-Hill

- A **command** tells or asks someone to do something. It ends with a period.
- An **exclamation** shows strong feeling. It ends with an exclamation mark.

After each sentence, write command or exclamation for the kind of sentence it is. Then write the sentence correctly. Use capital letters and end marks.

| 1. | remember to write to grandfather         |
|----|--|
|    |  |
|    | wow, I nearly forgot about that          |
|    |  |
| 3. | whew, I'm glad you reminded me           |
|    |  |
| 4. | thank him for the gift                   |
|    |  |
| 5. | hand me that address book                |
|    |  |
| 6. | hey, I'll send him my new school picture |
|    |  |
| 7. | that's a great idea                      |
|    |  |
| 8. | write a note on the picture              |
|    |  |

| Name  |  |  |
|-------|--|--|
| NUITE |  |  |
|       |  |  |

**Proofreading** 

- A **command** is a sentence that tells someone to do something.
- An exclamation shows strong feeling.

#### Rewrite the letter from Steve fixing any mistakes you might find.

Dear Chris,

What great news. I'm so happy to hear that you are coming to visit next month. wow, I can't believe it's been a year since you were last here I already have plans for things to do. I'll give you some hints. Bring your sleeping bag Pack a flashlight. Don't forget the bug spray. yes, we're going camping

I hope you'll do me another favor. Ask your dad for his chocolate chip cookie recipe His cookies are the best! Then I'll practice making them while you are here.

| Sincerely yours,      |   |
|-----------------------|---|
| Your favorite cousin, |   |
| Steve                 |   |
|                       |   |
|                       | _ |
|                       |   |
|                       | _ |

| Tes | t: C | on  | ıma | ind  | S  |
|-----|------|-----|-----|------|----|
| and | Fx   | cla | mat | tion | 15 |

Name\_

#### A. Decide if the sentence is a command or an exclamation. Write your answer.

- 1. Get ready to go. \_\_\_\_\_
- 2. That's a great answer! \_\_\_\_\_
- 3. Oh no, I didn't get her address!
- 4. Find out where she lives.
- 5. I cannot wait!
- 6. Mail that letter tomorrow.
- 7. Put a stamp on the letter.
- 8. She is going to be so happy! \_\_\_\_\_

#### B. Rewrite the sentence using the correct punctuation.

- 9. pack your bags tonight
- **10.** we leave in two days
- 11. don't forget your pillow

Write a command sentence and an exclamation sentence about visiting a family member or a friend.

| Name    |  |  |
|---------|--|--|
| 1101110 |  |  |

Review: Commands and Exclamations

- A **command** is a sentence that tells someone to do something.
- An exclamation shows strong feeling.

#### **Mechanics**

- Begin every sentence with a capital letter.
- End a command with a period.
- End an exclamation with an exclamation mark.

Read each sentence. Write command or exclamation for the kind of sentence it is. Rewrite the sentence using the correct capitalization and punctuation.

- 1. i can't wait to visit my grandparents \_\_\_\_\_
- 2. write them a letter \_\_\_\_\_
- 3. we are going to have so much fun \_\_\_\_\_
- 4. they have a new puppy \_\_\_\_\_
- 5. puppies are so much fun \_\_\_\_\_
- 6. bring your camera \_\_\_\_\_

• The subject can be one word or more than one word.

The buildings are tall.

The office buildings are tall.

## What or whom is the sentence about? Draw a line under the subject.


- 1. The city is my habitat.
- 2. The streets are busy.
- 3. The fast cars pass quickly.
- 4. The park has trees and grass.
- 5. Tired birds rest in the branches.
- **6.** Squirrels hop through the park.
- **7.** Summers get very hot.
- **8.** Winters are cold and snowy.
- **9.** People rush by quickly.
- 10. Large buses stop at the corner.
- 11. The deer runs through the park.
- **12.** Trees lose their leaves.
- **13.** Children play on the playground.
- **14.** The bikes are on the grass.
- 15. The bus is crowded in the winter.

**Subjects** 

- Every **sentence** has a subject.
- The **subject** of a sentence tells what or whom the sentence is about.

#### Add a subject to each group of words.

- 1. \_\_\_\_\_ hopped into the water.
- 2. \_\_\_\_\_ was bright and warm.
- **3.** \_\_\_\_\_ buzzed near the flowers.
- 4. \_\_\_\_\_ is orange and black.
- **5.** \_\_\_\_\_ perched on the branches.
- **6.** \_\_\_\_\_ drifted across the sky.
- **7.** \_\_\_\_\_ kept us cool.
- **8.** \_\_\_\_\_ grew on the trees.



Name\_\_\_\_\_

- A **sentence fragment** is a group of words that does not tell a complete thought.
- Some sentence fragments can be fixed by adding a **subject**.

Change each fragment into a sentence by adding a word or words from the box. Then write the sentence correctly.

Whales Seashells Crabs Plants
The ocean Seals Fish The water

- **1.** is a habitat.
- **2.** \_\_\_\_\_ grow on the ocean floor.
- **3.** \_\_\_\_\_ swim in the water.
- **4.** \_\_\_\_\_ dig in the sand.
- **5.** \_\_\_\_\_ are the largest sea creatures.
- **6.** \_\_\_\_\_ can be very cold.
- 7. \_\_\_\_\_ are found on the shore.
- **8.** \_\_\_\_\_ dive into the water.

**Proofreading** 

• The **subject** of a sentence tells what or whom the sentence is about.

#### Read the paragraph below about habitat.

My habitat each day is Lowell Elementary School. Students make up the largest group of living things in this habitat. They come in all shapes and sizes. Be very loud. They can be very quiet. Move around. Some of their food comes in brown lunch bags. Others get food from plastic containers. Other living things include the plants sitting near the window. Watered every day. The living things also include the fish in the fish tank. We can watch the fish and see how they live in their habitat. Swim around.

| Rewrite the paragraph fixing any sentence fragments you found. |  |  |  |  |  |  |  |
|--|--|--|--|--|--|--|--|
|  |  |  |  |  |  |  |  |
|  |  |  |  |  |  |  |  |
|  |  |  |  |  |  |  |  |
|  |  |  |  |  |  |  |  |
|  |  |  |  |  |  |  |  |
|  |  |  |  |  |  |  |  |
|  |  |  |  |  |  |  |  |
|  |  |  |  |  |  |  |  |
|  |  |  |  |  |  |  |  |
|  |  |  |  |  |  |  |  |
|  |  |  |  |  |  |  |  |

| Name |  |  |
|------|--|--|
|      |  |  |

Test: Subjects

A. Write the subject of each sentence.

- 1. A habitat is where living things live. \_\_\_\_\_
- 2. Animals share their habitats with plants.
- 3. People have habitats too. \_\_\_\_\_
- 4. The climate is the weather in a habitat.
- 5. Snow is covering my habitat. \_\_\_\_\_

B. Choose a subject from the box that best completes each sentence. Rewrite the correct sentence.

fish people bears birds everyone


- **6.** \_\_\_\_\_ needs the right kind of habitat.
- **7.** \_\_\_\_\_ live in trees.
- **8.** \_\_\_\_\_ find shelter in buildings.
- **9.** \_\_\_\_\_ swim in lakes and oceans.
- **10.** \_\_\_\_\_ live in the woods.

 The subject of a sentence tells what or whom the sentence is about.

#### **Mechanics**

- Begin every sentence with a capital letter.
- End every sentence with a special mark.

Read the paragraph and look at the underlined parts. What should you do to correct each part? Rewrite the paragraph fixing any mistakes you find.



The desert is sandy. <u>keeps the desert hot</u>. <u>snakes crawl across the sand</u> do you like snakes Lizards lie on the warm rocks. <u>they sure must like the heat</u>

Every sentence has two parts.

• Every sentence has a subject and a predicate.

• The predicate of a sentence tells what the subject does or is.

• The predicate can be one word or more than one word.

Sentence: The penguins walked across the snow.

Predicate: walked across the snow.

### Which word or words tell what the subject does or is? Draw a line under the predicate.

1. Penguins live in cold climates.

2. A layer of fat keeps penguins warm.

3. Penguins shed their feathers.

4. These big birds grow new feathers.

**5.** Penguins gather in large groups.


**6.** They settle along the shore.

**7.** Many penguins hop over the rocks.

**8.** The young birds slide along the snow.

**9.** Penguins dive into the water.

10. Penguins swim very quickly.



| Name     |  |  |
|----------|--|--|
| 1 101110 |  |  |

**Predicates** 

- Every sentence has two parts.
- Every sentence has a subject and a predicate.
- The **predicate** of a sentence tells what the subject does or is.

Which word or words tell what the subject does or is? Write the predicate on the line.

- 1. Ice and snow cover Antarctica.
- 2. The ice is millions of years old.
- **3.** Temperatures stay below freezing.
- 4. Cold wind blows across the land.
- **5.** Giant icebergs float in the sea.
- 6. Seals and penguins live in the cold.
- 7. Few plants grow in Antarctica.
- 8. Tourists like to see Antarctica.

Name\_\_\_\_\_

- A sentence is a group of words that tells a complete thought.
- A sentence begins with a capital letter and has an end mark.
- A run-on sentence joins two sentences that should be separate.

Run-on sentence: It is cold we put on our coats.

Two sentences: It is cold. We put on our coats.

#### Read the sentences. Rewrite each run-on to show two sentences.

- 1. I think snow is beautiful I can't wait for the first snowfall each year!
- 2. Then it's time to go skiing I also like to skate.
- 3. Skating outside is fun it's better than skating indoors.
- 4. I don't mind the cold it makes me feel wide awake.
- **5.** I really like to build snowmen we dress them in funny clothes.
- **6.** I also like to make snow angels I make them all over the grass.

| Name |  |  |
|------|--|--|
| . 10 |  |  |

**Proofreading** 

• A run-on sentence joins two sentences that should be separate.

Read the paragraphs below. Rewrite the paragraphs using the correct capitalization and punctuation. Be sure to correct each run-on sentence.

My mom loves to visit Antarctica. She goes there every winter she wants me to go with her one day. She travels there for work she is an animal doctor who works with penguins. My mom helps sick penguins feel better she also works with the local animal doctors to help find cures for diseases

One time, my mom got stuck in Antarctica. She could not fly home for a week. I was worried about her, but she called me everyday to tell me that she was okay. Maybe I will go to Antarctica one day with my mom I just do not want to get stuck

| want to get stuck |  |  |
|-------------------|--|--|
|                   |  |  |
|                   |  |  |
|                   |  |  |
|                   |  |  |
|                   |  |  |
|                   |  |  |
|                   |  |  |
|                   |  |  |
|                   |  |  |
|                   |  |  |
|                   |  |  |
|                   |  |  |
|                   |  |  |
|                   |  |  |
|                   |  |  |
|                   |  |  |
|                   |  |  |
|                   |  |  |
|                   |  |  |
|                   |  |  |
|                   |  |  |
|                   |  |  |
|                   |  |  |
|                   |  |  |
|                   |  |  |

## A. Decide which part of the sentence is the predicate. Circle your answer.

- 1. The penguin on the shore lost clumps of feathers.
  - A. lost clumps of feathers
  - B. on the shore
  - C. The penguin
- 2. New feathers filled in the patches.
  - A. New feathers
  - B. patches
  - C. filled in the patches
- **3.** The guide at the zoo showed us the penguins.
  - A. showed us the penguins
  - B. at the zoo
  - C. The guide
- **4.** The penguins in the pool slid down ice hills.
  - A. in the pool
  - B. slid down ice hills
  - C. The penguins
- B. Underline the predicate in each sentence.
- **5.** The water around Antarctica is very cold.
- 6. Seabirds of Antarctica dive for food.
- 7. The center of Antarctica is called the South Pole.
- 8. Groups of explorers raced to the South Pole.


**Review: Predicates** 

- The **predicate** of a sentence tells what the subject does or is.
- A run-on sentence joins two sentences that should be separate.

#### **Mechanics**

- Begin every sentence with a capital letter.
- End every sentence with a special mark.

Read the paragraph and look at the underlined parts. What should you do to correct each part? Rewrite the sentences on the lines.



- (1) We are on a cruise to Antarctica it is very interesting. Look at all the wildlife! (2) Giant seals. They bark like dogs! (3) Penguins hop on the rocks they look very funny! (4) Tiny seabirds.
- 1. \_\_\_\_\_
- 2. \_\_\_\_\_
- 3. \_\_\_\_\_
- 4. \_\_\_\_\_

Separate: Sue has a dog. Tim has a cat. Joined: Sue has a dog, and Tim has a cat.

Combine each pair of sentences. Use a comma and the word and or but.

- 1. I like yellow birds. My mother likes green birds.
- 2. Tame birds eat special bird food. Wild birds like insects.
- 3. Most birds can sing. Some birds can learn words.
- 4. Birds can escape from their cages. They can fly around a room.
- 5. A small bird can sit on your finger. It can even ride on your shoulder.

• A sentence that contains two related sentences joined by and or but is called a **compound sentence**.

Write a compound sentence by joining each pair of sentences. Use a comma and the word and or but.

- 1. Hamsters are fun. Goldfish are easier to care for.
- 2. Hamsters are small. Cats are quiet.
- 3. Some hamsters have long hair. Others have short hair.
- 4. Hamsters are small. They can fit in your pocket.
- 5. Some animals stuff food in their cheeks. Hamsters carry it that way.



#### **Mechanics**

- Use a comma and the word *and* or *but* when joining two sentences to form a compound sentence.
- Begin a compound sentence with a capital letter. End a compound sentence with the correct punctuation.

Read each pair of sentences. Use a comma and the word and or but to join each pair of sentences.

- 1. I wanted to choose a pet. It wasn't easy?
- 2. First I wanted a cat. Then I wanted a dog.
- 3. Cats don't need baths. They don't need walks.
- **4.** Dogs like to play. They can learn tricks.
- 5. I talked to Mom and Dad? Then we took a vote.
- **6.** Tomorrow we are going to get a dog. We know exactly what kind.


| Name    |  |  |
|---------|--|--|
| 1401110 |  |  |

**Proofreading** 

- A sentence that contains two sentences joined by and or but is called a **compound sentence**.
- Use a comma before *and* or *but* when you join two sentences to form a compound sentence.

## Read the paragraph and look for sentences you can combine. Then rewrite the paragraph.

I observed my cat. Then I studied my dog. My cat is small. He weighs twenty pounds. My dog is big. She weighs fifty pounds. Both like to sleep. Both like to be in the sun. My cat likes to chase birds. He likes to climb. My dog likes to dig. She plays fetch. My cat sleeps on my bed. My dog sleeps on my floor. They are good animals. Both make great pets.



| A. Write yes or no to tell if two sentences have been combined.  1. Some people like having pets, and some people do not want pets.  2. I would like to have more than two cats.  3. I ride my horse each day in the corral.  4. I call my dog, and then he comes to me.  B. Use and or but to combine each pair of sentences. Write the new sentence on the line. Remember to use a comma where you join the sentences.  5. I have an aquarium. Dad bought some beautiful fish.  6. I have two orange fish. We do not want a blue fish.  7. I feed my fish. Dad cleans the aquarium.  8. I observe my fish. We learn how they live. |    |   |
|--|----|---|
| 2. I would like to have more than two cats.  3. I ride my horse each day in the corral.  4. I call my dog, and then he comes to me.  B. Use and or but to combine each pair of sentences. Write the new sentence on the line. Remember to use a comma where you join the sentences.  5. I have an aquarium. Dad bought some beautiful fish.  6. I have two orange fish. We do not want a blue fish.  7. I feed my fish. Dad cleans the aquarium.   | A. | Write yes or no to tell if two sentences have been combined.    |
| 3. I ride my horse each day in the corral.  4. I call my dog, and then he comes to me.  B. Use and or but to combine each pair of sentences. Write the new sentence on the line. Remember to use a comma where you join the sentences.  5. I have an aquarium. Dad bought some beautiful fish.  6. I have two orange fish. We do not want a blue fish.  7. I feed my fish. Dad cleans the aquarium.  | 1. | Some people like having pets, and some people do not want pets. |
| <ul> <li>4. I call my dog, and then he comes to me.</li> <li>B. Use and or but to combine each pair of sentences. Write the new sentence on the line. Remember to use a comma where you join the sentences.</li> <li>5. I have an aquarium. Dad bought some beautiful fish.</li> <li>6. I have two orange fish. We do not want a blue fish.</li> <li>7. I feed my fish. Dad cleans the aquarium.</li> </ul>  | 2. | I would like to have more than two cats.                        |
| B. Use and or but to combine each pair of sentences. Write the new sentence on the line. Remember to use a comma where you join the sentences.  5. I have an aquarium. Dad bought some beautiful fish.  6. I have two orange fish. We do not want a blue fish.  7. I feed my fish. Dad cleans the aquarium.  | 3. | I ride my horse each day in the corral.                         |
| new sentence on the line. Remember to use a comma where you join the sentences.  5. I have an aquarium. Dad bought some beautiful fish.  6. I have two orange fish. We do not want a blue fish.  7. I feed my fish. Dad cleans the aquarium.   | 4. | I call my dog, and then he comes to me.                         |
| 6. I have two orange fish. We do not want a blue fish.  7. I feed my fish. Dad cleans the aquarium.  | В. | new sentence on the line. Remember to use a comma where         |
| 7. I feed my fish. Dad cleans the aquarium.  | 5. | I have an aquarium. Dad bought some beautiful fish.             |
|  | 6. | I have two orange fish. We do not want a blue fish.             |
| 8. I observe my fish. We learn how they live.  | 7. | I feed my fish. Dad cleans the aquarium.                        |
|  | 8. | I observe my fish. We learn how they live.                      |

Review: Sentence Combining and Compound Sentences

- A sentence that contains two sentences joined by and or but is called a **compound sentence**.
- Use a comma before *and* or *but* when you join two sentences to form a compound sentence.

#### **Mechanics**

- Every sentence begins with a capital letter.
- Every sentence ends with a special mark.

Read the paragraph about the picture. First change the underlined sentences to make a compound sentence. Use a comma and the word and or but to join the sentences. Then write the other sentences correctly on the lines.



there is a pet store in town. it is very busy. the store sells hamsters they have fish we bring our dog Sammy to the store he gets very excited. the store's owner does not like Sammy to bark. he always gives him a treat

© Macmillan/McGraw-Hill

Unit Review: Sentences

# Read the passage and look at the underlined parts. Is there a mistake? What type of mistake is it? Mark your answer.

It was my first school play. I was very nervous. (1) there was a big audience. They were all watching me. (2) What if I forgot my lines Then the play started. I remembered everything. I was so happy!

- 1. A. Capitalization
  - **B.** Punctuation
  - C. Spelling
  - D. No mistake

- 2. E. Capitalization
  - F. Punctuation
  - G. Spelling
  - H. No mistake

Every day I get the mail. I look in the mailbox when I get off the bus.

- (3) <u>I bring the mail inside</u> Then I sort it out. There are envelopes and magazines. Some are for Mom. (4) <u>some are for Dad</u>. Sometimes the mail is for me!
- 3. A. Capitalization
  - **B.** Punctuation
  - C. Spelling
  - D. No mistake

- 4. E. Capitalization
  - F. Punctuation
  - G. Spelling
  - H. No mistake
- (5) What is a habitat! It is the place where an animal or plant lives.Its habitat is the world around it. It is all the other living things there too.(6) it is the kind of weather in that place. It is where that plant or animal
- (6) it is the kind of weather in that place. It is where that plant or animal belongs.
- 5. A. Capitalization
  - **B.** Punctuation
  - C. Spelling
  - D. No mistake

- 6. E. Capitalization
  - F. Punctuation
  - G. Spelling
  - H. No mistake

Unit Review: Sentences

# Read the passage and look at the underlined parts. Is there a mistake? What would you change to make it sound better? Mark your answer.

It snowed for the first time today. (7) <u>Covered everything in sight.</u> Ice hung on the trees and the streetlights. (8) <u>The sidewalks.</u> The sun made everything sparkle. I am very happy when it snows.

- 7. A. Add a subject
  - B. Add a predicate
  - C. Join two sentences with and
  - D. No mistake

- 8. E. Add a subject
  - F. Add a predicate
  - G. Join two sentences with and
  - H. No mistake

Cats are my favorite animal, and my cat is the perfect pet. She is quiet and neat. (9) <u>Plays with string and chases balls.</u> She purrs when I scratch her chin, and she sleeps on my pillow. (10) I love her. She loves me.

- 9. A. Add a subject
  - B. Add a predicate
  - C. Join two sentences with and
  - D. No mistake

- 10. E. Add a subject
  - F. Add a predicate
  - G. Join two sentences with and
  - H. No mistake

• A **noun** names a person, place, or thing.

Write the nouns that appear in each sentence.

- 1. The boy carried the bags to the car.
- 2. The workers lifted the boxes onto the truck.
- **3.** Our teacher moved the chairs out of the room.
- 4. Her friend said she was the strongest student in the class.
- **5.** The twins thought they were each stronger than their brother.
- 6. The kids had a contest to see who was the strongest.
- 7. Everyone tried to lift a big rock in the park.
- 8. Not one person could lift the stone!

Mechanics

- A common noun names any person, place, or thing.
- A proper noun names a special person, place, or thing.
- Begin a proper noun with a capital letter.

# Write common or proper next to the underlined words to identify the type of nouns they are.

- 1. We have an ant farm in our classroom.
- 2. Let's study the ant farm with Mr. Clark. \_\_\_\_\_
- 3. I named my favorite ant Crazy Legs. \_\_\_\_\_
- 4. He is fast and could win an ant race.
- 5. Open School Night takes place in October. \_\_\_\_\_
- 6. Parents will visit our classroom on Thursday. \_\_\_\_\_
- 7. Our teacher will tell them about our classes.
- 8. I plan to show my parents the ant farm!
- 9. My sister and I got some soil.
- **10.** My grandparents visited us in September. \_\_\_\_\_
- 11. I decided to meet my friends.
- 12. We did not have school on Monday. \_\_\_\_\_

 A proper noun names a special person, place, or thing and begins with a capital letter.

• The name of a day, month, or holiday begins with a capital letter

### Write the proper nouns that appear in each sentence.

- 1. We found an anthill on saturday.
- 2. We looked for it again on sunday.
- 3. It kept getting bigger during june. \_\_\_\_\_
- **4.** More and more ants came during july. \_\_\_\_\_
- **5.** The busy ants worked hard in august. \_\_\_\_\_
- **6.** There was less action on labor day. \_\_\_\_\_
- 7. The anthill was quiet by halloween. \_\_\_\_\_
- **8.** It was gone on thanksgiving day. \_\_\_\_\_
- **9.** Father is off on monday. \_\_\_\_\_
- **10.** Next month we celebrate mother's day. \_\_\_\_\_
- 11. I like spring weather in may. \_\_\_\_\_
- 12. We ate pancakes on new year's day.
- **13.** We saw fireworks on independence day. \_\_\_\_\_
- **14.** Squirrels gathered acorns in november. \_\_\_\_\_
- 15. It can be very cold on new year's eve. \_\_\_\_\_

| Name |  |  |
|------|--|--|
|      |  |  |

**Proofreading** 

- Begin a proper noun with a capital letter.
- Begin the name of a day, month, or holiday with a capital letter.

# Look at the underlined nouns. Put a C over common nouns. Put a P over proper nouns.

The students in <u>ms. harris's</u> class would like an ant farm. An ant farm is a good way to learn <u>science</u>. It lets students practice their observation skills. It shows us how <u>insects</u> live and work. It takes less care than <u>fish</u> or a guinea pig.

Ant farms are sold at <u>tom's toy shop</u>. The students would like to get one before thanksgiving.

## **Writing Activity**

| ewrite the paragraphs so that proper nouns begin with capital tters and common nouns begin with small letters. |  |  |  |  |  |
|--|--|--|--|--|--|
|  |  |  |  |  |  |
|  |  |  |  |  |  |
|  |  |  |  |  |  |
|  |  |  |  |  |  |
|  |  |  |  |  |  |
|  |  |  |  |  |  |
|  |  |  |  |  |  |

A. If the underlined noun is a common noun, write common. If the underlined noun is a proper noun, write proper.

- 1. Our class went on a trip to the Museum of Natural History.
- 2. We saw a show about insects.
- 3. I thought the spiders were the best part. \_\_\_\_\_
- 4. Tracy liked the bees best. \_\_\_\_\_
- **5.** There are also dinosaurs. \_
- **6.** Robert knows a lot about rainforests. \_
- B. Underline the nouns in each sentence. Put a C over common nouns. Put a P over proper nouns.
  - 7. The Fourth of July is my favorite holiday.
  - **8.** I love the fireworks that light up the night.
  - 9. We have a big family picnic on July 4.
- 10. Aunt Claire screamed when ants crawled on her hamburger.
- 11. There was no school on President's Day.
- **12.** I like to go shopping with Mom on Labor Day.

| Name     |  |
|----------|--|
| 1 101110 |  |

Review: Common and Proper Nouns

- A **noun** names a person, place, or thing.
- A common noun names any person, place, or thing.
- A **proper noun** names a special person, place, or thing.

#### **Mechanics**

- Begin a proper noun with a capital letter.
- Begin the name of a day, month, or holiday with a capital letter.

### Write each sentence correctly.

- 1. It was very hot on friday afternoon.
- 2. How long did sam and lisa sit on the porch?
- 3. Then sam put his cookie down next to him.
- 4. A group of Ants swarmed around the Cookie!
- 5. sam did not want to Eat the cookie.
- 6. Sam and lisa saw more Ants saturday morning.

- A singular noun names one person, place, or thing.
- A plural noun names more than one person, place, or thing.
- Add -s to form the plural of most singular nouns.
- Add -es to form the plural of singular nouns that end in s, ch, sh, or x.

#### Write the plural form of each singular noun.

- **1.** farm \_\_\_\_\_
- 6. chicken \_\_\_\_\_
- **2.** fox \_\_\_\_\_
- **7.** barn \_\_\_\_\_
- **3.** horse \_\_\_\_\_
- **8.** piece \_\_\_\_\_
- **4.** bucket \_\_\_\_\_
- **9.** wish \_\_\_\_\_
- **5.** arch \_\_\_\_\_
- **10.** forest \_\_\_\_\_

# Write the plural form of the noun in parentheses to complete each sentence.

- 11. The library parking lot was filled with (car) \_\_\_\_\_\_.
- 12. Angela walked through the (hall) \_\_\_\_\_\_.
- 13. She showed her sister the new (watch) \_\_\_\_\_\_.
- **14.** Angela pointed to the (box) \_\_\_\_\_\_.
- **15.** She helped her sound out the (word) \_\_\_\_\_.
- **16.** One of the books had missing (page) \_\_\_\_\_\_.
- 17. Some scenes have color or black and white (drawing) \_\_\_\_\_
- **18.** These pictures are done by her (boss) \_\_\_\_\_\_.

- Add -es to form the plural of singular nouns that end in s, sh, ch, or, x.
- To form the plural of nouns ending in a consonant and *y*, change the *y* to *i* and add *-es*.

| Change | each | word | to a | plural | noun. |
|--------|------|------|------|--------|-------|
|--------|------|------|------|--------|-------|

- **1.** worry \_\_\_\_\_
- **6.** path \_\_\_\_\_
- **2.** wish \_\_\_\_\_
- **7.** flash \_\_\_\_\_
- **3.** bench \_\_\_\_\_
- **8.** porch \_\_\_\_\_
- **4.** box \_\_\_\_\_
- **9.** mix \_\_\_\_\_
- **5.** bus \_\_\_\_\_
- **10.** kiss \_\_\_\_\_

### Write the plural form of each noun in parentheses.

- **11.** There are several (library) \_\_\_\_\_\_.
- **12.** The books are filled with (story) \_\_\_\_\_.
- 13. There are trees and (bush) \_\_\_\_\_ outside the library.
- 14. You can read under the (branch) \_\_\_\_\_\_.
- **15.** I read a story about a wolf that lived with (fox) \_\_\_\_\_\_\_.
- **16.** I was able to read on one of the (bench) \_\_\_\_\_\_.
- 17. Animals can hear you if you step on (stick) \_\_\_\_\_\_.
- **18.** Ned found salamanders under several (rock) \_\_\_\_\_\_.
- 19. Look carefully and you'll see a variety of (grass) \_\_\_\_\_\_.
- 20. In the woods, we camped out in (tent) \_\_\_\_\_.

• Begin sentences with a capital letter and end them with an end mark.

After each group of words, write statement, question, command, exclamation, or fragment. Rewrite sentences correctly. Use capital letters and end marks.

- 1. we are going camping in the forest \_\_\_\_\_
- 2. many kinds of wildlife \_\_\_\_\_
- 3. Will I see a wolf \_\_\_\_\_
- **4.** wow, that would be exciting \_\_\_\_\_
- **5.** we waited by the campfire \_\_\_\_\_
- 6. was that a howl \_\_\_\_\_
- 7. get me my camera \_\_\_\_\_
- 8. that's a great wolf picture \_\_\_\_\_

| Name          |  |  |
|---------------|--|--|
| MMM           |  |  |
| 1 4( 11 11( ; |  |  |

**Proofreading** 

- Add -s to form the plural of most singular nouns.
- Add -es to form the plural of singular nouns that end in s, sh, ch, or x.
- To form the plural of nouns ending in a consonant and y, change the y to i and add -es.

On the lines below, write the correct plural version of the underlined nouns from the poster.

# **Writing Activity**

Rewrite the paragraph on the poster. Use the plural versions of the nouns. Make sure every sentence begins with a capital letter and ends with an end mark.

# WILD



You can learn all kinds of wild things at <u>library</u> you can find fun <u>story</u> you can discover interesting <u>fact</u> you can take out movies And it is all free! now get wild and go to your library Get <u>box</u> of <u>book</u> and learn <u>bunch</u> of things

### A. Read the nouns. Find the noun that is singular. Mark your answer.

- **1. A.** wolf
  - B. lines
  - C. yards
  - D. buildings
- 2. A. lambs
  - **B.** flower
  - C. hills
  - D. rivers

- 3. A. houses
  - B. streets
  - C. letters
  - D. chair
- 4. A. girls
  - B. boys
  - C. students
  - D. teacher

# B. Read each sentence. Find the correct plural form for the noun in the parentheses.

- 5. Our (class) all take place in Room 3.
  - A. class
  - B. classs
  - C. classes
  - D. classies
- 6. The wolf read (book) in the garden.
  - A. book
  - B. bookes
  - C. bookess
  - **D.** books

- 7. There are (couch) in the reading room.
  - A. couches
  - B. couchs
  - C. couch
  - D. couchess
- 8. Then he ate our (peach).
  - A. peachs
  - B. peaches
  - C. peach
  - D. peachies

Review: Common and Proper Nouns

- Add -s to form the plural of most singular nouns.
- Add -es to form the plural of singular nouns that end in s, sh, ch, or x.
- To form the plural of nouns ending in a consonant and *y*, change the *y* to *i* and add *-es*.

#### **Mechanics**

• Begin sentences with a capital letter and end them with an end mark.

Rewrite the sentences. Make the underlined nouns plural. Add capital letters and end marks to the sentences.

- 1. we heard sound in the bush
- 2. wow, there was a wolf and two fox
- 3. did we know where there were any library
- 4. we gave direction to the tourist
- 5. walk two mile and pass two church

Name.

• Some nouns have special plural forms.

# Draw a line from each noun to its plural form.

**1.** foot women

2. knife shelves

**3.** mouse feet

**4.** goose mice

**5.** child teeth

**6.** man geese

7. woman lives

8. tooth men

**9.** life children

**10.** shelf knives

**11.** ox tomatoes

**12.** leaf buffalo

**13.** tomato oxen

**14.** buffalo hooves


**15.** hoof leaves

• A few nouns have the same singular and plural forms.

| Singular | Plural  | Singular | Plural   |
|----------|---------|----------|----------|
| sheep    | sheep   | fish     | fish     |
| deer     | deer    | trout    | trout    |
| buffalo  | buffalo | salmon   | salmon   |
| moose    | moose   | scissors | scissors |

# Complete each sentence with the correct plural form of the noun in parentheses.

- **1.** In the future, will (buffalo) \_\_\_\_\_ once again live in the Great Plains?
- 2. Will (deer) \_\_\_\_\_ still live in the forests or only in zoos?
- 3. These wild (horse) \_\_\_\_\_ lived on their own in the hills.
- **4.** Maybe (fox) \_\_\_\_\_ will survive in the north.
- 5. Large schools of (fish) \_\_\_\_\_ will feed millions of people.
- **6.** Dams must allow (salmon) \_\_\_\_\_ to swim upstream.
- 7. People once fished for (trout) \_\_\_\_\_ for food.
- **8.** Many (dog) \_\_\_\_\_ run in the fields.



- Some nouns have special plural forms.
- A few nouns have the same singular and plural forms.

Rewrite the sentences. Change the underlined word to a plural noun.

- 1. The child wondered about the future.
- 2. People might be able to fly like goose.
- 3. They might be ten foot tall.
- **4.** They might have more tooth.
- 5. How else will our life be different?
- 6. The rivers might run out of fish.

| Name |  |  |  |
|------|--|--|--|
|      |  |  |  |

**Proofreading** 

- Some nouns have special plural forms.
- A few nouns have the same singular and plural forms.

Proofread the paragraph for incorrect plural nouns. Circle each incorrect plural noun and write its correct form on the lines below.

What is in store for the future? I think our lifes will change. Maybe humans will have four foots. Then we will be able to run faster. Maybe we will have super-sharp toothes. Then we will use them instead of scissorses. Science will change the world in many ways. Tomato might be bigger than gooses. Mouses might be as strong as mooses. I think the world will be a very strange place!

|   | - |       |  |
|---|---|-------|--|
| Writing Activity                        |   |       |  |
| Write a personal in the futile dearned. |   | <br>- |  |
|   |   |       |  |
|   |   |       |  |
|   |   |       |  |
|   |   |       |  |

# A. Is the underlined noun singular or plural? Write your answer on the line.

- 1. There are many deer where we live. \_\_\_\_\_
- 2. There used to be salmon in the river. \_\_\_\_\_
- 3. I caught a trout last year.
- 4. The mice were very quick. \_\_\_\_\_
- **5.** The pair of scissors is on the table. \_\_\_\_\_
- **6.** A buffalo was standing by the lake. \_\_\_\_\_
- 7. I saw a group of moose beyond the trees.
- 8. The sheep made a loud noise.
- B. Write yes if the plural form of the underlined noun is correct. Write no if it is not correct. Then write the correct plural form.
  - 9. The womans at the museum helped us. \_\_\_\_\_
- **10.** They showed us pictures of buffalo. \_\_\_\_\_
- 11. We learned how fishs live underwater. \_\_\_\_\_
- 12. We saw what our lifes may be like in the future.
- 13. We will be the adults, not the children! \_\_\_\_\_
- **14.** The shapes of the animals' foots are different. \_\_\_\_\_
- 15. Several mans were standing around one exhibit.
- **16.** We got to see skulls that showed their tooths. \_\_\_\_\_
- 17. Smaller objects were on some shelves.
- 18. We saw arrowheads and old knifes. \_\_\_\_\_

| Name |  |  |
|------|--|--|
|      |  |  |

Review: Irregular Plural Nouns

- Some nouns have special plural forms.
- A few nouns have the same singular and plural forms.

#### **Mechanics**

- Every sentence begins with a capital letter.
- A statement ends with a period.
- A command ends with a period.
- An exclamation ends with an exclamation point.
- A question ends with a question mark.

Rewrite the sentences with the correct plural form of the noun in parentheses. Add capital letters and end marks to each sentence.

- 1. the dentist is checking my (tooth) next week
- 2. will I be five (foot) tall next year
- 3. I will plant (tomato) next summer
- 4. hand me the (scissors)
- 5. hey, look at those (sheep)
- 6. will those (man) leave tonight

Singular Possessive Nouns

- A **possessive noun** is a noun that shows who or what owns or has something.
- Add an **apostrophe** (') and an s to a singular noun to make it possessive.

# Write the possessive form of each underlined noun. The first one is done for you.

| 1. the rays of the sun           | thesun's | rays     |
|----------------------------------|----------|----------|
| 2. the light of the moon         | the      | light    |
| 3. the orbit of the Earth        | the      | orbit    |
| 4. the planets of the galaxy     | the      | planets  |
| <b>5.</b> rings of <u>Saturn</u> |          | rings    |
| 6. the name of the planet        | the      | name     |
| 7. the climate of <u>Jupiter</u> | -        | climate  |
| 8. the distance of the star      | the      | distance |



Irregular Plural Possessive Nouns

- Add an apostrophe (') to make most plural nouns possessive. Example: planets' names
- Add an apostrophe (') and s to form the possessive of plural nouns that do not end in s.

Example: people's view

## Write the possessive form of each underlined noun.

| 1. the size of the rings         | the | _ size      |
|----------------------------------|-----|-------------|
| 2. the orbits of the planets     | the | _ orbits    |
| 3. the telescope of the children | the | _ telescope |
| 4. the tails of comets           | the | _ tails     |
| 5. the distances of the orbits   | the | _ distances |
| 6. the lengths of the days       | the | _ lengths   |
| 7. the speeds of the meteors     | the | _ speeds    |
| 8. the patterns of the stars     | the | _ patterns  |
| 9. the lights of the pulsars     | the | lights      |
| 10. the shapes of the moons      | the | _ shapes    |

Name\_\_\_\_\_

 Add an apostrophe (') and an s to a singular noun to make it possessive.

- Add an apostrophe (') to make most plural nouns possessive.
- Add an apostrophe (') and an s to form the possessive of plural nouns that do not end in s.

# Complete each sentence with the possessive form of the noun in parentheses.

- **1.** Both (classes) \_\_\_\_\_ visits to the science center were on Wednesday.
- 2. The (students) \_\_\_\_\_ buses arrived at 9:00 a.m.
- **3.** The classes saw a show about the (Earth) \_\_\_\_\_ solar system.
- 4. The (planets) \_\_\_\_\_ paths around the sun are called orbits.
- **5.** The (orbits) \_\_\_\_\_ lengths are all different.
- 6. A (comet) \_\_\_\_\_ tail is made of dust and gas.
- **7.** The (Science Center) \_\_\_\_\_ guides talked to the students.
- 8. The guides answered the (children) \_\_\_\_\_ questions.
- 9. The (sun) \_\_\_\_\_ rays are very powerful.
- 10. The (universe) \_\_\_\_\_ size is amazing.
- 11. A (ring) \_\_\_\_\_ shape may not be circular.
- 12. What are those (stars) \_\_\_\_\_ patterns?

 A possessive noun is a noun that shows who or what owns or has something.

Proofread the radio ad for incorrect possessive nouns. Circle each incorrect possessive noun and write its correct form on the lines below.

How long is Earths orbit What are Saturns rings made of how hot is the suns' surface? Learn all this and more in "Our Super Solar System," a new show at the Museum of Science!

call 555-SOLAR for todays show times. Mondays shows are sold out. Ask about our special childrens's shows for schools and other groups So get in orbit and come out to the Museum of Science!

### **Writing Activity**

sure every sentence begins with a capital letter and has an end mark.

Rewrite the radio ad using correct forms of possessive nouns. Make

# A. Read each sentence. Find the correct possessive form for the singular noun in parenthesis.

- 1. A (planet) orbit is its path around the sun.
  - A. planet
  - B. planet's
  - C. planets'
  - D. planets's
- 2. The (sun) rays give heat and light.
  - A. sun
  - B. suns
  - C. sun's
  - D. suns'

# B. Read each sentence. Find the correct possessive form for the plural noun in parenthesis.

- 3. The (planets) moons travel with them around the sun.
  - A. planets
  - B. planets's
  - C. planets'
  - D. planet
- **4.** The (orbits) paths are not shaped like circles.
  - A. orbits
  - B. orbits'
  - C. orbit's'
  - D. orbits's
- 5. The tower blocked the (people) view of the sky.
  - A. peoples
  - B. people's
  - C. peoples'
  - D. people

Review: Possessive Nouns

• A **possessive noun** is a noun that shows who or what owns or has something.

#### **Mechanics**

- Add an apostrophe (') and an s to a singular to make it possessive.
- Add an apostrophe (') to make most plural nouns possessive.
- Add an apostrophe (') and an s to form the possessive of plural nouns that do not end in s.

Work with a partner. One of you reads the sentences aloud. The other proofreads. Look for the possessive forms of singular nouns and plural nouns. Put in the missing apostrophes. The proofreader reads the corrected sentences aloud.

- 1. The Earths solar system has nine planets.
- 2. At the solar systems center is the sun.
- **3.** The planets orbits take them far from the sun.
- **4.** The planets days are all different lengths.
- 5. The suns rays helps us live on Earth.

• Some nouns are the subjects of sentences. Sometimes two subjects can be joined with *and*.

Separate: Teachers help us learn.

Parents help us learn.

Combined: Teachers and parents help us learn.

Combine the subjects of the sentences. Write the new sentence.

- 1. Teachers like class trips. Students like class trips.
- 2. Jim went to see a play. Tess went to see a play.
- 3. The stories were very good. The songs were very good.
- **4.** The words were written by the play's author. The songs were written by the play's author.
- **5.** The author talked to us after the play. The actors talked to us after the play.
- 6. The students enjoyed the play. The teachers enjoyed the play.

**Combining Subjects** and Predicates

 Two sentences can be combined by joining the nouns in the predicate with and.

Separate: Teachers help children.

Teachers help adults.

Combined: Teachers help children and adults.

Separate: The book described tigers.

The book described lions.

Combined: The book described tigers and lions.

## Combine the sentences. Use and to join the underlined nouns. Write the new sentences.

- 1. Authors write books. Authors write short stories.
- 2. Authors imagine places. Authors imagine characters.
- 3. An author visited Ms. Green's class. An author visited Mr. Finn's class.
- 4. The author wrote about imaginary people. The author wrote about real people.
- 5. The author discussed her books. The author discussed her characters.
- **6.** The author heard our stories. The author heard our poems.

Mechanics

The first and main words in a book title are capitalized.

• Book titles are underlined or italicized.

Example: I read life in antarctica.

I read Life in Antarctica.

### Find the book title in each sentence. Write it correctly.

- 1. I just read the mystery of the talking cat.
- 2. My favorite book is return to forest danger.
- 3. Now I am reading the last house at the corner.
- 4. Brian is reading the pigs and i.
- 5. Have you read rainy summer?
- 6. Our class is reading star in the west.
- 7. Make sure you read the journey of the black pearl.
- 8. My brother loves the book the mighty mouse of giant town.

| Name   |  |  |
|--------|--|--|
| NUITIC |  |  |
|        |  |  |

**Proofreading** 

- Two sentences can be combined by joining two nouns with and.
- Some nouns are the subjects of sentences.
- Some nouns are in the predicate.

Proofread the book review. Find two pairs of sentences that can be combined. Then write the new combined sentences on the lines below.

I just finished a book called first year. It is about Nicole. It is about Laurie. They are twins it is their first year at boarding school. the girls had problems School wasn't easy. they wanted to go home. Then Nicole made new friends. Then Laurie made new friends. They had fun.

I couldn't put this book down. I would tell others to read this book.

| Writing Activity |                   |  |
|------------------|-------------------|--|
| Make sure all s  | entences begin wi | new combined sentences.<br>th a capital letter and end wi<br>c titles are written correctly. |
|                  |                   |  |
|                  |                   |  |
|                  |                   |  |
|                  |                   |  |

A. Combine the following sentences using and.

1. Our class wrote stories. Our class wrote poems.

2. Rita went to the library. Pete went to the library.

3. Kim described her dog. Kim described her cat.

B. Each pair of sentences can be combined. Write the two nouns that can be joined with the word and. Use capital letters correctly.

**4.** Ann visited the library. Ken visited the library.

\_\_\_\_\_ and \_\_\_\_

**5.** Books have words. Books have pictures.

\_\_\_\_\_ and \_\_\_\_

6. Ann's favorite book describes spiders. Ann's favorite book describes beetles.

\_\_\_\_\_ and \_\_\_\_

7. The same author studies ants. The same author studies grasshoppers.

\_\_\_\_\_ and \_\_\_\_

8. Ken looked up insects. Ken looked up bugs.

\_\_\_\_\_ and \_\_\_\_

9. We checked out books. We checked out magazines.

\_\_\_\_\_ and \_\_\_\_

| Name    |  |  |  |
|---------|--|--|--|
| 1101116 |  |  |  |

Review: Sentence Combining with Nouns

- Two sentences can be combined by joining two nouns with and.
- Sometimes two nouns that are subjects can be joined with and.
- Sometimes two nouns in the predicate can be joined with and.

Read the sentences. Combine the sentences by joining the underlined words with *and*. Make sure that book titles are written correctly.

- 1. I read travels with tiger. I read blue skies.
- 2. travels with tiger describes a boy. travels with tiger describes a tiger.
- **3.** They cross the land. They cross the sea.
- 4. They see strange people. They see strange places.
- 5. blue skies portrays Kris. blue skies portrays Tom.
- **6.** Kris starred in a movie. Tom starred in a movie.
- 7. Now they have a new town. Now they have a new school.
- 8. They have new friends. They have new teachers.

| Name |  |  |
|------|--|--|
|      |  |  |

Unit Review: Nouns

# Look at the underlined nouns. Put a C over common nouns. Put a P over proper nouns.

Yesterday my class visited (1) <u>Springfield Park</u>. Mr. Johnson showed us where the (2) <u>animals</u> and birds live. We saw a chipmunk gather (3) <u>nuts</u>. We also saw a robin feed its chicks. (4) <u>Mr. Johnson</u> explained that birds eat worms. It was a fun day. Dad says I will visit other (5) <u>parks</u> when we vacation in (6) Arizona.

## Write the plural form of each noun in parentheses.

- 7. I saw many (fish) in the pond.
- 8. The (box) are too heavy to carry.
- 9. Those (baby) like to laugh. \_\_\_\_\_
- 10. He baked two (batch) of cookies.
- 11. The (leaf) turn colors in the fall. \_\_\_\_\_
- 12. Mike ate two (piece) of toast for breakfast.

# Write the possessive form of each noun in parentheses.

- 13. (Rita) sister is in second grade. \_\_\_\_\_
- 14. The two (dogs) tails are wagging.
- **15.** (Children) books are fun to read. \_\_\_\_\_
- **16.** The (trees) leaves are falling.
- 17. (Monday) concert starts at noon.
- 18. The (woman) dress is green.

| Name |  |  |
|------|--|--|
|      |  |  |

Unit Review: Nouns

# Read the passages. Choose the two nouns that can be joined with the word *and*. Mark your answer.

- (19) Jena liked to write about all kinds of things. Will liked to write about all kinds of things. They began to write together. (20) They wrote many stories. They wrote many plays. They began to print their work. Soon they had their own magazine.
- 19. A. Jena and things
  - B. Will and things
  - C. Jena and Will
  - D. Cannot be combined
- 20. F. stories and plays
  - G. They and stories
  - H. They and plays
  - J. Cannot be combined
- (21) I like to read about kids my age. I like to read about unusual places.
  I read a book about two friends. Their names were Chris and Sarah.
  (22) Chris's family moved to Antarctica. Sarah's family moved to Antarctica.
  It was hard to get used to living in a new strange place. They helped each other learn to live there.
- **21. A.** kids my age and unusual places
  - B. books and unusual places
  - C. books and kids my age
  - **D.** Cannot be combined
- 22. F. Chris's family and Antarctica
  - **G.** Sarah's family and Antarctica
  - **H.** Chris's family and Sarah's family
  - J. Cannot be combined

- An action verb is a word that shows action.
- An action verb tells what the subject of the sentence does. Carly sings at parties. She talks to her friends.

### Circle the action verb in each sentence.

- 1. Carly answers the door.
- 2. She greets the guests.
- **3.** Everyone works together in the kitchen.
- 4. Ray slices the tomatoes with a knife.
- **5.** Tracy makes the sandwiches.
- 6. Brian sets the table.
- 7. The whole group sits down.
- **8.** Everyone eats lunch.
- **9.** The food tastes good.
- 10. Carly smiles happily.

**Action Verbs** 

- An action verb is a word that shows action.
- An action verb tells what the subject of the sentence does.
   Some action verbs tell about actions that are hard to see.

The soup cooks slowly.

Jana waits for it.

### Circle the action verb in each sentence.

- 1. Ed watches the chef.
- 2. He likes TV cooking shows.
- **3.** He listens to the instructions.
- 4. He learns about cooking.
- **5.** Ed imagines new recipes.
- 6. Ed plans a dinner.
- 7. Ed and Dad decide on a menu.
- 8. Dad shops for food with Ed.
- 9. The food smells good.
- 10. Mom, Dad, and Wendy love the dinner.
- 11. We buy fresh vegetables.
- 12. Ed and Wendy work together.
- 13. Dad cuts the food.
- 14. Ed mixes the food in the bowl.
- **15.** Everyone eats the meal.

- Use a comma between the name of a city or town and a state.
- Use a comma between the names of a street address, a town, and a state.
- Use a comma between the day and the year in a date.

### Add commas in the correct places.

- 1. The big family party is on June 6 2006.
- 2. We are driving to Columbus Ohio.
- 3. We will visit Philadelphia Pennsylvania.
- **4.** I hope to see my cousins from Tampa Florida.
- 5. We haven't seen them since June 30 2003.
- **6.** That party was in Boston Massachusetts.
- 7. Mom's cake recipe for the party comes from San Francisco California.
- 8. The recipe is from a newspaper dated December 15 1984.

| Name  |  |  |
|-------|--|--|
| NUITE |  |  |
|       |  |  |

**Proofreading** 

### Proofread the story. Start by finding and circling the action verbs.

I like the day after thanksgiving. The same thing happens on this day every year. Grandma gets up early goes to the kitchen and cooks. She takes the leftovers and uses them for soup. She carves the turkey cuts the vegetables and heats the water. Later we have a delicious meal. George loves grandma's soup. He always has two bowls. He also eats plenty of cranberries stuffing and pie. Everybody enjoys this special day.

| Rewrite the story. Make sure commas are used correctly. Put in capital letters where they are needed. |  |  |  |  |  |
|---|--|--|--|--|--|
|   |  |  |  |  |  |
|   |  |  |  |  |  |
|   |  |  |  |  |  |
|   |  |  |  |  |  |
|   |  |  |  |  |  |
|   |  |  |  |  |  |
|   |  |  |  |  |  |
|   |  |  |  |  |  |
|   |  |  |  |  |  |
|   |  |  |  |  |  |
|   |  |  |  |  |  |

| Name       |  |  |  |
|------------|--|--|--|
| 1/1/1/1/14 |  |  |  |
|            |  |  |  |

**Test: Action Verbs** 

## A. Read each sentence. Find the action verb in the sentence and write it on the line.

- 1. The chef wakes up early. \_\_\_\_\_
- 2. She shops at the market. \_\_\_\_\_
- 3. She opens the restaurant.
- **4.** She bakes loaves of bread.
- **5.** She slices pieces of fruit. \_\_\_\_\_
- **6.** The chef creates menus. \_\_\_\_\_
- 7. She tastes some samples.
- **8.** She sprinkles on the spices.

### B. Circle the action verb that best fits each sentence.

eats takes cooks looks orders toasts cleans

- 9. A customer (looks, decides, egg) at the menu.
- 10. He (cleans, orders, menu) breakfast.
- 11. The chef (lays, cooks, sings) the eggs.
- **12.** She (creates, chops, toasts) the bread.
- **13.** The waiter (makes, takes, buys) the food to the table.
- 14. He (eats, cleans, looks) the food.
- **15.** The waiter (wakes, cleans, builds) the table.

- An action verb is a word that shows action.
- Some action verbs tell about actions that are hard to see. She listens carefully.

The kitchen smells good.

Draw a line from each sentence to the picture of the action it tells about. Underline the action verb in each sentence.

1. Jay sips the drink.



2. Karen peels the orange.



3. Garth pours the water.



4. The pie cools off.



5. Ann opens the jar.



- A verb in the **present tense** tells what happens now.
- A present-tense verb must agree with its subject.
- Add -s to most verbs if the subject is singular.
- Do not add -s or -es to a present-tense verb when the subject is plural or I or you.

Each sentence is followed by two forms of a verb. Choose the form of the verb that correctly agrees with the subject of the sentence. Circle your answer.

| 1.  | Andy                    | to do a show.             | want  | wants  |
|-----|-------------------------|---------------------------|-------|--------|
| 2.  | He                      | some tricks.              | learn | learns |
| 3.  | Lisaand riddles.        | him write jokes           | help  | helps  |
| 4.  | Ito answer the riddle   | to ask the audience<br>s. | plan  | plans  |
| 5.  | The girlin the riddles. | plenty of clues           | put   | puts   |
| 6.  | Youthe show.            | to                        | come  | comes  |
| 7.  | I                       | at the jokes.             | laugh | laughs |
| 8.  | You                     | the riddle.               | solve | solves |
| 9.  | I                       | some popcorn.             | share | shares |
| 10. | Andy                    | to the crowd.             | bow   | bows   |

| Name |  |  |
|------|--|--|
|      |  |  |

Present-Tense Verbs

- A verb in the **present tense** tells what happens now.
- A present-tense verb must agree with its subject.
- Add -s to most verbs if the subject is singular.
- Add -es to verbs that end in s, ch, sh, x, or z if the subject is singular.
- Change *y* to *i* and add -es to verbs that end with a consonant and *y*.
- Do not add -s or -es to a present-tense verb when the subject is plural or *I* or *you*.

She <u>wishes</u>. The ink <u>dries</u>. They wish. The papers dry.

### For each verb below, write the form that agrees with the subject given.

- **1.** carry Ann \_\_\_\_\_\_.
- **2.** pitch Mike \_\_\_\_\_\_.
- **3.** wash I \_\_\_\_\_\_.
- **4.** fix You \_\_\_\_\_\_.
- **5.** guess Flora \_\_\_\_\_\_
- **6.** push You \_\_\_\_\_\_.
- **7.** match I \_\_\_\_\_\_.
- **8.** mix Kim \_\_\_\_\_\_.
- **9.** squash She \_\_\_\_\_\_.
- **10.** fly Don \_\_\_\_\_\_.
- **11.** snatch You \_\_\_\_\_.
- **12.** toss Lee \_\_\_\_\_.

© Macmillan/McGraw-Hill

- A verb in the **present tense** tells what happens now.
- A present-tense verb must agree with its subject.
- Add -s to most verbs if the subject is singular.
- Add -es to verbs that end in s, ch, sh, x, or z if the subject is singular.
- Change *y* to *i* and add -es to verbs that end with a consonant and *y*.
- Do not add -s or -es to a present-tense verb when the subject is plural or *I* or *you*.

### Underline the correct verb in each sentence below.

- **1.** Fourteen guests (come, comes) to Sarah's party.
- 2. They (listen, listens) to riddles.
- 3. The riddles (give, gives) clues.
- 4. The clues (lead, leads) to prizes.
- 5. Some guests (search, searches) in the house.
- 6. Others (look, looks) outside the house.
- 7. Sarah (worry, worries) that the riddles are too hard.
- 8. The guests (laugh, laughs) as they follow the funny clues.
- **9.** Soon they (find, finds) their prizes.
- 10. "I hope you (enjoy, enjoys) your prizes!" says Sarah.
- 11. A girl (pick, picks) up a clue.
- 12. Everyone (sit, sits) at the table.

| Name  |  |  |
|-------|--|--|
| NUITE |  |  |
|       |  |  |

**Proofreading** 

# Proofread the paragraph. Circle any verbs that do not agree with their subjects.

Dad tell us riddles when we go on car trips. The riddles makes the ride more fun. They sounds easy at first. There is always a trick, though. He ask how many letters are in the alphabet. We tell him twenty-six. Then Dad laugh at us. He say, "Count again. There are only eleven letters in the word alphabet." When we complains, Dad gives us a hint. "Think first," he explains. Sometimes Kris hurry up with her answer. He ask, "Are you sure?" When I rushes my guess, he tells me, "Listen again." Now we makes better guesses. Sometimes we even gets them right!

| Rewrite the paragraph. Write the verbs so that they agree with their subjects. |  |  |  |  |  |
|--|--|--|--|--|--|
|  |  |  |  |  |  |
|  |  |  |  |  |  |
|  |  |  |  |  |  |
|  |  |  |  |  |  |
|  |  |  |  |  |  |
|  |  |  |  |  |  |
|  |  |  |  |  |  |
|  |  |  |  |  |  |
|  |  |  |  |  |  |
|  |  |  |  |  |  |
|  |  |  |  |  |  |

Name\_\_\_\_\_

Test: Present-Tense Verbs

A. Choose the correct form of each of the following verbs to go with the singular subject in the sentence below.

The Princess \_\_\_\_\_\_.

- 1. A. guess
  - **B.** guesses
  - C. guessies
  - **D.** gesses
- You \_\_\_\_\_.
- 3. A. wishes
  - **B.** wish
  - **C.** wishs
  - D. wishies

- 2. A. worrys
  - B. worryes
  - C. worris
  - D. worries

4. A. thinkes

- **B.** think
- C. thinks
- **D.** thinkses

B. Decide if the subject of each sentence is singular or plural. Then choose the correct verb to agree with the subject. Mark your answer.

- **5.** The Princess \_\_\_\_\_ a riddle.
  - A. invent
  - B. invents
- **6.** Her friends \_\_\_\_\_\_ for clues.
  - A. search
  - B. searches
- **7.** I \_\_\_\_\_ the answer.
  - A. hide
  - B. hides
- **8.** Everyone \_\_\_\_\_ the riddle is hard.
  - A. say
  - B. says

| Name |  |  |
|------|--|--|
|      |  |  |

Review: Present-Tense Verbs

- A verb in the **present tense** tells what happens now.
- A present-tense verb must agree with its subject.
- Add -s to most verbs if the subject is singular.
- Add -es to verbs that end in s, ch, sh, x, or z if the subject is singular.
- Change *y* to *i* and add -es to verbs that end with a consonant and *y*.
- Do not add -s or -es to a present-tense verb when the subject is plural or *I* or *you*.

She <u>wishes</u>. The ink <u>dries</u>. They wish. The papers dry.

Work with a partner. One can read each sentence aloud while the other writes down and corrects the verb in the sentence. The verbs are underlined.

- 1. Tom create a riddle for his friends. \_\_\_\_\_
- 2. They asks him for hints.
- 3. You tries to help them. \_\_\_\_\_
- 4. Steve mix up the clues.
- **5.** Kate guess wrong. \_\_\_\_\_
- 6. Mark wish he knew the answer.
- 7. We makes a guess. \_\_\_\_\_
- 8. She watch Tom's face.
- 9. I says she is correct.
- 10. Everyone cheer for Lola.

happened.

• A verb in the **past-tense** tells about an action that already

Add -ed to most verbs to show past tense.
 We walked to the beach.

## Find the past-tense verb in each sentence. Write it on the line.

- 1. We placed our towels on the sand.
- 2. Mom stretched out on her towel. \_\_\_\_\_
- 3. We picked up our buckets. \_\_\_\_\_
- 4. I filled mine with sand. \_\_\_\_\_
- **5.** Rob stacked the buckets of sand. \_\_\_\_\_.
- **6.** They formed towers at each corner. \_\_\_\_\_
- 7. In the center, I shaped a big square of sand.
- 8. I carved windows into the square. \_\_\_\_\_
- 9. We smoothed out the edges. \_\_\_\_\_
- **10.** Everyone liked the size of our castle. \_\_\_\_\_
- 11. We marked some spots in the sand. \_\_\_\_\_
- 12. I wiped off my sneakers. \_\_\_\_\_
- 13. Rob poured some water. \_\_\_\_\_
- **14.** We fixed a loose spot. \_\_\_\_\_
- 15. We played for many hours. \_\_\_\_\_

**Past-Tense Verbs** 

- A verb in the past-tense tells about an action that already happened.
- Add -ed to most verbs to show past tense.
- If a verb ends with e, drop the e and add -ed to show past tense.
- If a verb ends with a consonant and *y*, change *y* to *i* and add -ed.
- If a verb ends with one vowel and one consonant, double the consonant and add -ed.

# Choose the correct past-tense verb for each sentence. Circle your answer.

| 1. | Felix                        | across the beach.               | marchedd | marched  |
|----|------------------------------|---------------------------------|----------|----------|
| 2. | The hot sand                 | his feet.                       | burnd    | burned   |
| 3. | The sand dunes<br>the water. | towards                         | sloped   | slopped  |
| 4. | Felix                        | down the dunes.                 | rolld    | rolled   |
| 5. | He                           | $_{ m }$ the sand off his face. | dusted   | dustted  |
| 6. | Casey                        | from the water.                 | wavved   | waved    |
| 7. | Felix                        | towards the water.              | skippd   | skipped  |
| 8. | The waves                    | over his feet.                  | splashd  | splashed |
| 9. | Felix                        | on his back.                    | floated  | floatted |
| 0. | Casey                        | to do a handstand.              | tryed    | tried    |
| 1. | Jellyfish                    | on the water.                   | coasted  | coastted |
| 2. | We                           | under the shade.                | ressted  | rested   |

• Use **commas** to separate three or more words in a series. The stone hopped, skipped, and splashed across the water.

Correct the sentences by changing the underlined verbs to the past tense. Add a comma after words in a series. Write the new sentence on the line.

- 1. The bird flap its wings coast through the air and turn towards shore.
- 2. He drift through the sky slow down and land on a rock.
- 3. The bird jump to another rock pick up a piece of bread and swallow it.
- 4. The bird find a candy wrapper a pretzel and a few bugs.
- **5.** He poke pull and rip apart the wrapper.
- **6.** Then the bird <u>fly</u> into the clear bright blue sky.

| Name  |  |  |
|-------|--|--|
| NUITE |  |  |
|       |  |  |

**Proofreading** 

- A verb in the past-tense tells about an action that already happened.
- Add -ed to most verbs to show past tense.
- If a verb ends with e, drop the e and add -ed to show past tense.
- If a verb ends with a consonant and y, change y to i and add -ed.
- If a verb ends with one vowel and one consonant, double the consonant and add -ed.

### Proofread the paragraph. Circle any past-tense verbs that are incorrect.

On Saturday, our class clean up the beach at Perch Bay. We picked up litter twigs and seaweed. We packked the other garbage into bags. We discoverred all kinds of things while we work. Sam showd me movie tickets bottle tops and even a watch. The beach lookked much better when we were finished. The sand glitterd like the sun on the water. I'm glad we workd so hard at the beach.

| ommas where necessary. |  |  |  |  |  |
|------------------------|--|--|--|--|--|
|                        |  |  |  |  |  |
|                        |  |  |  |  |  |
|                        |  |  |  |  |  |
|                        |  |  |  |  |  |
|                        |  |  |  |  |  |
|                        |  |  |  |  |  |
|                        |  |  |  |  |  |

Test: Past-Tense Verbs

- A. Read each sentence. Circle the past-tense verbs. Rewrite each sentence to add any commas that are missing.
  - **1.** The raindrops bounced off the rocks shells and sand.
  - 2. The storm raced across the ocean dunes and beach.
  - 3. The sky clouds and sand turned a darker color.
  - **4.** The wind and rain damaged the boats rafts and docks in the water.
  - **5.** The lifeguards sailors swimmers and I left the water.
  - **6.** Mist rolled over the town its beaches and my favorite dunes.
- B. Give the past-tense form of each action verb in parentheses. Write the answer on the line.
  - 7. The sun (dry) off the sand. \_\_\_\_\_
  - 8. Clumps of seaweed (wash) onto the shore. \_\_\_\_\_
  - 9. Seagulls (carry) away bits of food.
- 10. Crabs (crawl) out of their holes.
- 11. Stray twigs (skip) across the water.
- 12. Tiny birds (scurry) away from the waves.

| Name |  |
|------|--|
|      |  |

Review: Past-Tense Verbs

- A verb in the **past-tense** tells about an action that already happened.
- Add -ed to most verbs to show past tense.
- If a verb ends with e, drop the e and add -ed to show past tense.
- If a verb ends with a consonant and *y*, change *y* to *i* and add -ed.
- If a verb ends with one vowel and one consonant, double the consonant and add -ed.

Look at the picture. Then read the paragraph that tells what happened. Rewrite the paragraph. Write the past-tense verbs correctly.



We plaied on the beach. Tara punchd the ball. The ball poppedd over the net. Jess knock it back. Will tryed to catch the ball. It droped into the sand.

Now write two or three sentences about the rest of the game. Use past-tense verbs.

- A present-tense verb tells what happens now.
- A past-tense verb tells about an action that already happened.
- A verb in the future-tense tells about an action that is going to happen.
- To write about the future, use the special verb will.

Each sentence below has a time clue that tells if the action is happening now, in the past, or in the future. Choose the correct form of the verb to complete each sentence. Write your answer on the line.

| 1. Now Pete (needs, needed) a gift for his Uncle Carl.                  |  |
|---|--|
| 2. Tomorrow he (will shop, shop) for something.                         |  |
| 3. Years ago, Uncle Carl (will play, played) baseball.                  |  |
| 4. Today he (works, worked) as an announcer at games.                   |  |
|   |  |
| 5. Now Pete (walks, walked) through the stores                          |  |
| 6. In the past, his mother (will pick, picked) out presents for him.    |  |
|   |  |
| 7. Now he (chooses, will choose) a big book about baseball.             |  |
|   |  |
| 8. The baseball stars in the book (play, played) many years ago.        |  |
|   |  |
| 9. Pete (will give, gives) it to Uncle Carl on Saturday.                |  |
| 10. Uncle Carl (enjoyed, will enjoy) reading the book on the plane ride |  |

home. \_

- A present-tense verb tells what happens now.
- A past-tense verb tells about an action that already happened.
- A **future-tense verb** tells about an action that is going to happen.
- To write about the future, use the special verb will.

Circle the verb in each sentence. Decide whether it is in the present tense or the past tense. Write *present* or *past* on the line after the sentence. On the line below, rewrite the sentence in the future tense.

- 1. Leah sits by the window. \_\_\_\_\_
- 2. Mira listens for the sound of the car. \_\_\_\_\_
- 3. Mom waited at the airport. \_\_\_\_\_
- 4. She looked at the crowds. \_\_\_\_\_
- 5. Mira wonders about the surprise. \_\_\_\_\_
- 6. Leah thinks about the surprise, too. \_\_\_\_\_
- 7. Mira suggests a new job for Mom. \_\_\_\_\_
- 8. Mom spotted a familiar face. \_\_\_\_\_

Macmillan/McGraw-Hill

• Use **quotation marks** at the beginning and end of a speaker's exact words.

"Let's go!" called Dad.

"I'm right behind you," said Robert.

Rewrite each sentence. Add quotation marks at the beginning and end of the speaker's exact words.

- 1. Let's go buy a gift for Mom, said Dad.
- 2. What should we get her? Adam wondered.
- 3. Do you have any ideas? asked Ali.
- 4. Don't you think she would like candy? suggested Rob.
- 5. You just want a big box of candy! yelled Adam.
- 6. What's wrong with that? asked Rob.
- 7. Please be serious! said Ali.
- 8. Do you think she'd like a bracelet? asked Rob.

| Name   |  |  |
|--------|--|--|
| 101110 |  |  |

**Proofreading** 

- A present-tense verb tells what happens now.
- A past-tense verb tells about an action that already happened.
- A future-tense verb tells about an action that is going to happen.

## Proofread these lines of dialogue. Circle any verbs that are not written in the correct tense.

"I hopped you can help me, said Jim.

I will tries my best, said Ann.

I needs a gift for Aunt Cara, said Jim.

She will mention something last week, said Ann.

Tell me what! cry Jim.

She said that next year she will learned to fly, said Ann.

"I will looked for a book about airplanes, said Jim.

"That's great! I think she will liked that," said Ann.

# Rewrite the dialogue. Write verbs correctly. Make sure that quotation marks are in the right place.

| Name |  |  |
|------|--|--|
| Name |  |  |

Test: Future-Tense Verbs

A. Choose the correct verb tense for each of the following sentences. Circle and write your answer.

| 1. | Next week we   |            | to our aunt's house. |                      |  |
|----|----------------|------------|----------------------|----------------------|--|
|    | A. travels     | B. travel  | C. will travel       | D. traveled          |  |
| 2. | She            | us las     | t year.              |                      |  |
|    | A. visits      | B. visit   | C. will visit        | D. visited           |  |
| 3. | Mom is here ar | nd         | that we buy          | a gift for Aunt Lily |  |
|    | A. suggests    | B. suggest | C. will suggest      | D. suggested         |  |
| 4. | Later today we |            | for a gift.          |                      |  |
|    | A. shops       | B. shop    | C. will shop         | D. shopped           |  |

B. Decide if the verb in each sentence should be past-tense, present-tense, or future-tense. Find the verb that correctly completes the sentence. Circle and write your answer.

| 5. | Laurie      |         | $_{\scriptscriptstyle \perp}$ to buy a gift for her sis | ter right now |
|----|-------------|---------|---|---------------|
|    | A. needs    | B. need | C. will need  | D. needed     |
| 6. | Tomorrow I  |         | her find somethin                                       | ıg.           |
|    | A. helps    | B. help | C. will help  | D. helped     |
| 7. | Long ago, I |         | shopping.   |               |
|    | A. hates    | B. hate | C. will hate  | D. hated      |
| 8. | Now I       |         | looking for the perfect                                 | gift.         |
|    | A. likes    | B. like | C. will like  | D. liked      |

| K I      |  |  |
|----------|--|--|
| Name     |  |  |
| 1 101110 |  |  |

Review: Future-Tense Verbs

- A present-tense verb tells what happens now.
- A past-tense verb tells about an action that already happened.
- A future-tense verb tells about an action that is going to happen.

Work with a partner to correct the sentences below. Each sentence has a verb that is in the wrong tense. As one partner reads each sentence aloud, the other listens to the time clue in the sentence. Then both will decide what tense to use. Rewrite each sentence correctly.

- 1. The stores opened a half hour from now.
- 2. We wait here for thirty minutes until opening time.
- 3. Right now we needed to find a gift quickly.
- 4. At this minute, I will think that Aunt Carol would like a scarf.
- 5. Last year we paint a plate for her.
- 6. We will use her favorite colors on the plate back then.
- 7. Right now we rushed inside the store.
- 8. Next year we started earlier.

• Two sentences with the same subject can be combined by joining the predicates with and.

Two sentences: The birds hop. The birds flutter.

Combined sentence: The birds hop and flutter.

The pairs of sentences below share the same subject. Make them into one sentence by using the word *and* to join the predicates. Write the new sentence on the line.

- 1. The painting glows. The painting shimmers.
- 2. The artist waits. The artist watches.
- 3. The people point. The people whisper.
- 4. Each painting is beautiful. Each painting is exciting.
- **5.** The paintings surprise. The paintings amaze.
- 6. The figures jump. The figures dance.
- 7. The frames are large. The frames are gold
- **8.** The colors shine. The colors glitter.
- 9. The crowd buzzes. The crowd chatters.

| Name |  |  |
|------|--|--|
|      |  |  |

Sentence Combining with Verbs

• Two sentences with the same subject can be combined by joining the predicates with *and*.

Two sentences: Jan draws with pencils.

Jan sculpts with clay.

Combined sentence: Jan draws with pencils and sculpts

with clay.

## Underline the predicate in each pair of sentences. Then combine the two sentences and write your one sentence on the line.

- 1. Elaine goes to art school. Elaine studies painting.
- 2. The students sketch outside. The students paint in the classroom.
- 3. Elaine mixes paint. Elaine invents colors.
- 4. The brush sweeps the canvas. The brush leaves colors behind.
- **5.** The students look at paintings. The students talk about them.
- 6. Elaine stands near the tree. Elaine draws the bird.
- 7. The teacher points to a painting. The teacher explains it.
- **8.** Elaine finishes her painting. Elaine shows it to others.

Name\_\_\_\_

Two sentences with the same subject can be combined by

- Use a comma to separate three or more words in a series.
- Use a comma between the names of a street address, a city, and a state.
- Use a comma between the day and the year in a date.

Rewrite each sentence. Add commas in the correct places. Combine sentences that share the same subject.

1. Meg likes movies. Meg reads books.

joining the predicates with and.

- 2. Michael eats corn beets and carrots.
- 3. I saw Jimmy on June 18 2006.
- **4.** He invited Alvaro Peter Bob and Jose.
- **5.** Hannah saw tigers. Hanna heard lions.
- 6. Theresa lives in Boston Massachusetts.
- 7. Joseph has a cat. Joseph wants a dog.
- 8. Molly lives at 2 Main Street Akron Ohio.

| Name  |  |  |
|-------|--|--|
| NUITE |  |  |
|       |  |  |

**Proofreading** 

# Proofread the paragraph. Find and underline the pairs of sentences that share the same subject and can be combined.

My mom is an illustrator. She draws pictures for books. She paints pictures for books. I like to watch her work. She reads the book. She takes notes. Sometimes I read it, too. We talk about the characters. We think about how they look. Then Mom makes some sketches. She experiments. She tests out ideas. She decides what belongs on each page. Then she is ready to paint.

Mom decides on colors. Mom mixes the paint. Then she stands at her easel. We talk while she paints. Her brush moves fast. Her brush fills the canvas with color. The shapes grow. The shapes turn into a picture. The finished picture is beautiful.

Powrite the paragraph with the combined centences

| olons are used in times. |  |  |  |  |
|--------------------------|--|--|--|--|
|                          |  |  |  |  |
|                          |  |  |  |  |
|                          |  |  |  |  |
|                          |  |  |  |  |
|                          |  |  |  |  |
|                          |  |  |  |  |
|                          |  |  |  |  |
|                          |  |  |  |  |
|                          |  |  |  |  |
|                          |  |  |  |  |
|                          |  |  |  |  |
|                          |  |  |  |  |
|                          |  |  |  |  |
|                          |  |  |  |  |

- A. Each pair of sentences below shares a subject. On the line, write the subject and the predicate of the first sentence. Then write the word *and* followed by the predicate of the second sentence.
  - 1. The artist watches. The artist waits.
  - 2. The dog stretches. The dog yawns.
  - 3. The artist chooses colors. The artist mixes them.
  - 4. The dog wags its tail. The dog poses for the artist.
- B. Join the sentence pairs below into single sentences. Write your answers.
  - **5.** Tom picks up the pencil. Tom starts his sketch.
  - **6.** His pencil makes shapes. His pencil sketches lines.
  - 7. Tom takes out crayons. Tom colors in the drawing.
  - 8. Randy looks at the picture. Randy praises its bright colors.
  - 9. Mom finds a frame. Mom puts the picture in it.
- 10. Tom takes the picture. Tom hangs it on the wall.

More Practice: Sentence Combining with Verbs

• Two sentences with the same subject can be combined by joining the predicates with and.



Look at the picture. The paragraph that follows describes what the boy and girl in the picture are doing. Revise the paragraph by combining sentences. Join the predicates using the word *and*.

Martin and Lisa draw pictures. Martin and Lisa write stories. Lisa thinks of a story. Lisa tells it to Martin. He sketches with a pencil. He colors with markers. Lisa adds words. Lisa makes the characters speak. They put the pages together. They create a book. Their friends read the book. Their friends ask for more.

Unit Review: Verbs

Read the passage and pay attention to the tense of the verbs. Then look at the underlined parts. Is there a better way to say each part? If there is, which is the better way? Mark your answer.

- (1) <u>The snow.</u> Wind blows it across the street. (2) <u>We runs outside</u>. I try to catch snowflakes. They melt before I can see them up close.
- 1. A. The snow quietly!
  - **B.** The snow falls quietly.
  - C. The snow fall quietly.
  - D. No mistake.
- 2. E. We ran outside.
  - F. We runs outside.
  - G. We run outside.
  - H. No mistake.

Ruth and I picked up shovels. (3) We plow a path in the snow. It sloped down the hill. Ruth got a bucket of water. (4) She poured it on the snow. The snow turned to ice. We slid down the hill over and over. It was a fun afternoon!

- **3. A.** We plowing a path in the snow.
  - **B.** We plowed a path in the snow.
  - C. We plows a path in the snow.
  - D. No mistake.
- 4. E. She pour it on the snow.
  - **F.** She pours it on the snow.
  - **G.** She pouring it on the snow.
  - H. No mistake.

| Name     |  |  |
|----------|--|--|
| 1 101110 |  |  |

Unit Review: Verbs

- (5) <u>Last week, I start a big new painting</u>. It showed a busy city park. By the end of class, I had only sketched an outline. (6) <u>Today, I starts to paint</u>. Next week I will finish the whole thing.
- 5. A. Last week, I started a big new painting.
  - B. Last week, I will start a big new painting.
  - C. Last week, I starts a big new painting.
  - D. No mistake
- 6. E. Today, I was starting to paint.
  - F. Today, I will start to paint.
  - G. Today, I start to paint.
  - H. No mistake

### Read the passages. Combine the two underlined predicates with the word and. Mark the best answer.

- (7) <u>Last week, we went on vacation</u>. <u>We camped near the beach</u>. We swam every day. (8) <u>We played volleyball on the beach</u>. <u>We built sandcastles on the beach</u>. It rained one day. We went to the movies. It still was a fun day.
- 7. A. Last week. We went on vacation, we camped near the beach.
  - **B.** Last week, we went on vacation near the beach.
  - **C.** Last week, we went on vacation and camped near the beach.
  - D. No mistake.
- **8. E.** We played volleyball on the beach, and we built sandcastles on the beach.
  - **F.** We played volleyball and built sandcastles on the beach.
  - **G.** We volleyball and sandcastles on the beach.
  - H. No mistake.

 The verbs be, do, and have all have special forms in the present tense. The chart shows which form to use with a sentence subject.

| SUBJECT       | BE  | DO   | HAVE |
|---------------|-----|------|------|
| 1             | am  | do   | have |
| he, she, it   | is  | does | has  |
| we, you, they | are | do   | have |

Write the correct present-tense form of be to finish each sentence.

- 1. She \_\_\_\_\_ our favorite baker.
- 2. We \_\_\_\_\_ big fans of her strawberry pie.
- **3.** They \_\_\_\_\_ the best pies in the world.
- **4.** I \_\_\_\_\_ certain you will like them.
- **5.** You \_\_\_\_\_ never hungry when you leave this bakery.

Write the correct present-tense form of do to finish each sentence.

- **6.** It \_\_\_\_\_ take a lot of work to pick strawberries.
- 7. We \_\_\_\_\_ think the effort is worth it.
- **8.** He \_\_\_\_\_ not like strawberries.
- 9. I can tell that you \_\_\_\_\_ like them.
- 10. I \_\_\_\_\_ think I could eat strawberries every day.

Write the correct present-tense form of have to finish each sentence.

- 11. We \_\_\_\_\_ many strawberry plants in our garden.
- **12.** You \_\_\_\_\_ to help me pick the strawberries tomorrow.
- **13.** It \_\_\_\_\_ to be finished by noon.
- 14. I \_\_\_\_\_ a feeling you will like our strawberries.
- **15.** They \_\_\_\_\_ the most delicious flavor.

The Verbs *Be, Do,* and *Have* 

 The verbs be, do, and have all have special forms in the past tense. The chart shows which form to use with a sentence subject.

| SUBJECT        | BE   | DO  | <b>HAVE</b> |
|----------------|------|-----|-------------|
| I, he, she, it | was  | did | had         |
| we, you, they  | were | did | had         |

### Write the correct past-tense form of be to finish each sentence.

- 1. She \_\_\_\_\_ young when she opened the bakery.
- **2.** We \_\_\_\_\_ her first customers.
- 3. I \_\_\_\_\_ happy her pies were so good.
- **4.** They \_\_\_\_\_ a big success.
- **5.** You \_\_\_\_\_ not living here at the time.

### Write the correct past-tense form of do to finish each sentence.

- **6.** Last week we \_\_\_\_\_ a report on strawberry farming.
- 7. It \_\_\_\_\_ make me hungry to talk about my favorite fruit.
- **8.** Fortunately, I \_\_\_\_\_ bring some strawberries to class.
- **9.** You \_\_\_\_\_ not eat any.
- **10.** We \_\_\_\_\_ think you would like them.

## Write the correct past-tense form of have to finish each sentence.

- **11.** Yesterday we \_\_\_\_\_ to water the plants in our garden.
- **12.** I \_\_\_\_\_\_ a lot of work to do.
- **13.** You \_\_\_\_\_ to study for your test.
- **14.** My brother and sister said they \_\_\_\_\_ something else to do.
- **15.** They \_\_\_\_\_ to clean their rooms so I watered the garden myself.

• Remember that the verbs be, do, and have have special forms. The present-tense forms of be, do, and have must agree with their subjects. The past-tense form of be must agree with its subjects.

### Write the correct form of the given verb to finish each sentence.

| <b>1.</b> have | "        | the same food all the time," though |
|----------------|----------|-------------------------------------|
|                | Rooster. |                                     |

- 2. have Suddenly, Rooster \_\_\_\_\_ a great idea.
- "Grandmother \_\_\_\_\_ a great strawberry shortcake 3. have recipe in her book," Rooster said.
- "I \_\_\_\_\_ going to make that cake!" announced **4.** be Rooster.
- Rooster \_\_\_\_\_ very excited about his plan. **5**. be
- Turtle, Iguana, and Pig \_\_\_\_\_eager to help **6.** be Rooster.
- "We \_\_\_\_\_ a team!" said Rooster. **7.** be
- "I'll \_\_\_\_\_ the reading," said Turtle. **8.** do
- Iguana \_\_\_\_\_ not know what kind of flour to put in a **9.** do cake.
- **10.** do Now the recipe \_\_\_\_\_ not seem as easy as it looked.
- "We \_\_\_\_\_ to read the recipe carefully," Turtle said. **11.** have
- Pig \_\_\_\_\_ a good mixer. **12.** be

| Name |  |  |
|------|--|--|
|      |  |  |

**Proofreading** 

 Remember that the verbs have, do, and be have special forms.

### Proofread the passage. Circle any incorrect uses of have, do, or be.

I is learning to bake. Grandma are teaching me. We was at her house today. She asked if I knew how to bake a strawberry shortcake. I told her I did not. I does like strawberries, though! Grandma agreed to let me help her.

After we baked the cakes we served it to the family.

"I is very impressed," declared Mom.

"It be a fantastic strawberry shortcake!" said Dad.

"You does a great job!" said Grandma.

"We was a good team," I said.

## **Writing Activity**

| Rewrite the passage. Use the correct forms of <i>have, do,</i> or <i>b</i> e. |  |  |  |  |  |  |
|---|--|--|--|--|--|--|
|   |  |  |  |  |  |  |
|   |  |  |  |  |  |  |
|   |  |  |  |  |  |  |
|   |  |  |  |  |  |  |
|   |  |  |  |  |  |  |
|   |  |  |  |  |  |  |
|   |  |  |  |  |  |  |
|   |  |  |  |  |  |  |
|   |  |  |  |  |  |  |

Name\_

Test: The Verbs Have, Do, and Be

### Choose the correct word to complete each sentence.

- **1.** This story \_\_\_\_\_ about a rooster who bakes.
  - a. are
  - **b.** is
  - c. have
  - d. am
- 2. Rooster \_\_\_\_\_ tired of his regular food.
  - a. were
  - **b.** was
  - c. am
  - d. have
- **3.** He \_\_\_\_\_ a recipe for strawberry shortcake.
  - a. am
  - **b**. is
  - c. had
  - d. have
- 4. His friends \_\_\_\_\_ asked to help.
  - a. has
  - **b.** are
  - c. is
  - d. were

- **5.** They \_\_\_\_\_ no experience baking!
  - a. were
  - **b.** are
  - c. has
  - d. had
- 6. They \_\_\_\_\_ not know what to do in the kitchen.
  - a. am
  - **b.** did
  - c. had
  - d. have
- **7.** The story \_\_\_\_\_ very entertaining.
  - **a.** is
  - b. are
  - c. be
  - d. has
- 8. The animals \_\_\_\_\_ funny things on every page.
  - a. was
  - **b.** were
  - c. do
  - d. does

| Name     |  |  |
|----------|--|--|
| 1 101110 |  |  |

Review: The Verbs Be, Do, and Have

 Remember that the verbs be, do, and have have special forms.

#### **Mechanics**

- Use a comma between the names of a city and a state.
- Use a comma between the day and year in a date.

As you read the paragraph, look for mistakes with the verbs *be, do,* and *have.* Rewrite the paragraph on the lines below. Correct any comma errors you find.

I have a great time last summer visiting my cousins in Chicago Illinois. Every year I does many fun things with my favorite cousin Gina. She has art lessons every day and do nice drawings. I want to be as good as she are! My Aunt Joan and Uncle John has a garden. We spend a lot of time with them planting seeds. I always has to go home before the flowers bloom. I will see them again on June 30 2007. They is planning to come to our house. I really does like my cousins. They am so much fun!

|  | _ |
|--|---|
|  |   |
|  |   |
|  |   |
|  |   |
|  |   |
|  |   |
|  |   |
|  |   |
|  |   |
|  |   |
|  |   |
|  |   |
|  |   |
|  |   |

- A **linking verb** does not show action. It connects the subject to a noun or adjective in the predicate.
- The word be is a common linking verb. Be has special forms in the present tense.

I am part of a big family.

The house is big and roomy.

All my brothers are here.

#### Write am, is, or, are to finish each sentence.

| 1.         | I                      | on vacation with my family.       |
|------------|------------------------|-----------------------------------|
| 2.         | My brothers and I $\_$ | at a park with lots of rides.     |
| 3.         | The rides              | fast and scary.                   |
| 4.         | But every ride         | fun.                              |
| 5.         | Sam and I              | happy to stay in the water park.  |
| 6.         | Chris                  | ready to try the roller-coaster.  |
| 7.         | Mom and Dad            | ready for lunch.                  |
| 8.         | Fortunately, my cou    | sins here.                        |
| 9.         | I                      | happy to see them.                |
| ١٥.        | We                     | eager to play together.           |
| 11.        | Mom and Dad            | glad to be at the park.           |
| 12.        | Sam and Chris          | at the ice cream stand.           |
| <b>13.</b> | I                      | hungry.                           |
| <b>14.</b> | George                 | on the steps to the ticket booth. |
| 15         | My cousin and I        | near the miniature golf course    |

**Linking Verbs** 

• The verb be is a common **linking verb**. Be has special forms in the past tense.

Jim was at the door.

My brothers and I were sorry.

For each sentence below, write the verb form of *be* that agrees with the subject of the sentence.

- 1. My brothers and I \_\_\_\_\_ always fighting.
- 2. Dad \_\_\_\_\_ upset about our fights.
- 3. The solution \_\_\_\_\_ to make us work together.
- **4.** Our task \_\_\_\_\_\_ to build a tree house.
- **5.** We all \_\_\_\_\_ eager to have a tree house.
- **6.** I \_\_\_\_\_ in charge of measuring.
- 7. Dad \_\_\_\_\_ there to help us cut and nail.
- 8. We \_\_\_\_\_ hard at work.
- **9.** It \_\_\_\_\_ all very peaceful.
- 10. We \_\_\_\_\_ glad we did something together.
- 11. My brothers and I \_\_\_\_\_ careful with the nails.
- **12.** The wooden planks \_\_\_\_\_ everywhere.
- 13. We \_\_\_\_\_ out back all day.
- 14. Dad \_\_\_\_\_ happy with our progress.
- **15.** We \_\_\_\_\_ thirsty in the hot sun.

Name\_\_\_\_\_

- A **sentence** is a group of words that tells a complete thought. A sentence begins with a capital letter.
- A statement is a sentence that tells something. It ends with a period.
- A **question** is a sentence that asks something. It ends with a question mark.
- A command is a sentence that tells or asks someone to do something. It ends with a period.
- An exclamation shows strong feeling. It ends with an exclamation point.

Rewrite the sentences with correct end punctuation and capitalization.

- 1. there are seven principles of Kwanzaa
- 2. can you name them all
- 3. work together
- 4. we will share each other's problems and responsibilities
- 5. i can speak for myself
- 6. wow, that's beautiful
- 7. what kind of business should we start

| Name |  |  |
|------|--|--|
|      |  |  |

**Proofreading** 

• The verb be connects the subject to the rest of the sentence. Be has special forms in the present tense and the past tense.

PRESENT PAST I was

The boy is The girl was The boys are The girls were

### Proofread the story. Circle any linking verbs that are not correct.

my brother and I helped Grandma decorate. She were having a party. I is the oldest, so I got the cake and presents. I arranged them in the center of the table "That be my job" Carl said. "I did it last year."

Then we started yelling at each other

"Boys" said Grandma. "why don't you work together to arrange the plates and silverware"

So we did and made the table look nice. It are not so bad. in fact, we be a pretty good team

Rewrite the paragraph. Use the correct linking verbs. Make sure that

| sentences begin with a capital letter and have an end mark. |  |  |  |  |  |
|---|--|--|--|--|--|
|   |  |  |  |  |  |
|   |  |  |  |  |  |
|   |  |  |  |  |  |
|   |  |  |  |  |  |
|   |  |  |  |  |  |
|   |  |  |  |  |  |
|   |  |  |  |  |  |
|   |  |  |  |  |  |
|   |  |  |  |  |  |
|   |  |  |  |  |  |
|   |  |  |  |  |  |

| Name |  |  |
|------|--|--|
|      |  |  |

**Test: Linking Verbs** 

#### Write the linking verb in each sentence.

- 1. Kwanzaa is an annual celebration.
- 2. The seven principles of Kwanzaa are very important.
- 3. They are part of African culture.
- 4. We were part of a Kwanzaa celebration at school. \_\_\_\_\_
- **5.** I was the person in charge of decorations. \_\_\_\_\_
- 6. The colors red, black, and green are important.
- 7. What is the best way to hang these pictures? \_\_\_\_\_
- 8. Our teacher was happy with our work. \_\_\_\_\_

# Choose a verb from the box to complete each sentence. Some words may be used more than once.

am is are was were

- 9. My brothers and I \_\_\_\_\_ always fighting.
- **10.** I \_\_\_\_\_ the youngest.
- 11. Last night, Mom and Dad \_\_\_\_\_ home early.
- 12. We \_\_\_\_\_ all working on a model airplane.
- 13. It \_\_\_\_\_ surprisingly easy to work together!
- **14.** Making things \_\_\_\_\_ not so hard.
- **15.** Mom and Dad \_\_\_\_\_ proud of us.

• The verb be connects the subject to the rest of the sentence. Be has special forms in the present tense and the past tense.

PRESENT PAST I was

The boy is The girl was
The boys are The girls were

# Read each sentence aloud. Correct the linking verb. Write the sentence with correct capitalization and end marks.

- 1. this book am Seven Spools of Thread
- 2. it are the story of seven brothers
- 3. wow, they was always upset with each other
- 4. the book am interesting
- 5. in the past the brothers is selfish
- 6. the Chief are a wise man and gives good advice
- 7. the brothers is happy to make peace with each other
- 8. their cloth were a wonderful gift

© Macmillan/McGraw-Hill

- A main verb tells what the subject is or does.
  - He *visited* the bay.
- A helping verb helps another verb show an action. Have, has, and had are helping verbs. They help to tell about things that have already happened.

The class has visited the bay.

They had learned about spartina.

I have looked for it in the water.

### Circle the correct form of the verb to complete each sentence.

- 1. Spartina (have, has) turned into a problem.
- 2. It (has, have) lived in Washington since the 1800s.
- 3. Now it (has, have) turned into a pest.
- 4. Our neighbor (have, had) found some near his house.
- 5. It (have, had) destroyed his other plants.
- 6. It (has, have) forced native plants out of the area.
- 7. Sea creatures (has, have) moved out of there.
- 8. The mud flats (have, has) disappeared.
- **9.** People (had, has) traveled with spartina from the East.
- **10.** They (has, had) hoped it would be useful in the West.
- 11. People (have, has) tried many ways to control spartina.
- 12. We (had, has) to watch out for any signs of this plant.
- 13. I (have, has) to do more research on it.
- 14. Our neighbor (have, has) looked into some options.
- **15.** Now we (has, have) found some useful information.



- Verb forms of be are is, are, am, was, were, and will. They are also **helping verbs**.
- Is, are, and am help to tell about what is happening now.

I am reading about plant life.

Jeff is reading about plant life.

We are reading about plant life.

 Was and were help to tell about what was happening in the past.

I was learning about sea creatures last week.

We were learning about sea creatures last week.

• Will helps to tell about something that will happen. We will visit the bay tomorrow.

#### Write a helping verb to finish each sentence.

| 1.  | Last week we       | learning about spartina.                 |
|-----|--------------------|--|
| 2.  | I                  | listening to Mr. Perkins.                |
| 3.  | Our teacher        | talking about the problems in the bay.   |
| 4.  | Kim and I          | doing a project about native bay life.   |
| 5.  | I                  | looking for good photos to use.          |
| 6.  | My classmates      | finding lots of interesting information. |
| 7.  | Joann and Ira      | trying to find a way to use it all.      |
| 8.  | Kim                | bringing her camera to the bay tomorrow. |
| 9.  | Our friend         | going to take her own pictures.          |
| 10. | I                  | looking forward to revisiting the bay.   |
| 11. | Tomorrow we        | look for more spartina.                  |
| 12. | My classmate and I | walk in muddy water again.               |

| Name |  |  |
|------|--|--|
| 10   |  |  |

Mechanics

 Use quotation marks at the beginning and end of a person's exact words.

Write each line of dialogue correctly. Use the correct form of the irregular verb.

- **1.** Has you heard about Washington's spartina problem? asked Kevin.
- 2. "I has read about it, but I hadn't actually seen any," said Mom.
- 3. My class have just learned about it said Kevin.
- **4.** It have damaged many native plants said Mom.
- **5.** We taked a trip to the bay to see the wildlife there said Kevin.

| Name    |  |  |
|---------|--|--|
| Mama    |  |  |
| 1401116 |  |  |
|         |  |  |

**Proofreading** 

- Helping verbs help other verbs show an action.
- Forms of have—have, has, and had—are used with verbs ending in -ed.
- Forms of be—is, are, was, and were—are used with verbs ending in -ing.
- Will helps to tell what will happen in the future.

#### Proofread the passage. Circle any incorrect helping verbs.

We has gotten on the buses very early at 7:00 a.m. We slept on the way to Padilla Bay. We finally arrived at 9:00 a.m.

- "I has never been so tired! yawned Steph.
- "Wake up! said Tory. I is planning to take a class picture."
- "She have taken pictures at every class trip sighed Steph.
- "Hurry up!" said Ms. Harper. We has a lot of activities planned for today.

#### **Writing Activity**

| ommas and quotation marks where necessary. |  |  |  |  |      |
|--|--|--|--|--|------|
|  |  |  |  |  |      |
|  |  |  |  |  |      |
|  |  |  |  |  |      |
|  |  |  |  |  |      |
|  |  |  |  |  |      |
|  |  |  |  |  |      |
|  |  |  |  |  | <br> |
|  |  |  |  |  |      |

| lame | Test: Helping Verbs  |
|------|----------------------|
|      | iest. Helpilig verbs |

## Write the helping verb in each sentence.

- 1. Native plants have disappeared from the bay. \_\_\_\_\_
- 2. Spartina has destroyed them. \_\_\_\_\_
- 3. The plants were growing too large. \_\_\_\_\_
- 4. They have crowded out the other plants. \_\_\_\_\_
- 5. We will try to solve the problem.
- **6.** We will start tomorrow.
- 7. We were looking for spartina. \_\_\_\_\_
- 8. I think we have found some.

## Choose a helping verb from the box to complete each sentence. Some words may be used more than once.

am is are was were

- 9. Yesterday John and I \_\_\_\_\_\_ talking about the environment.
- **10.** You \_\_\_\_\_ telling everyone about spartina.
- **11.** Nick \_\_\_\_\_ going to the bay with me.
- 12. My friends \_\_\_\_\_ going to find spartina plants themselves.
- **13.** I \_\_\_\_\_\_ bringing my video camera.
- **14.** The students \_\_\_\_\_ looking everywhere.
- **15.** I \_\_\_\_\_ focusing the lens on some plants.

| Name |  |  |
|------|--|--|
|      |  |  |

**Review: Helping Verbs** 

- Helping verbs help other verbs show an action.
- Forms of have—have, has, and had—are used with verbs ending in -ed.
- Forms of be—am, is, are, was, and were—are used with verbs ending in -ing.

#### **Mechanics**

- Use quotation marks at the beginning and end of a person's exact words.
- Use a comma at the beginning or end of a person's exact words in a quotation.

Rewrite each sentence. Use the correct helping verb and the correct form of the action verb in the parentheses. Use quotation marks and commas correctly.

- 1. I be (tell) people about spartina said Caitlin.
- 2. Allison and Jackson be (read) a book.
- 3. Trina said I have (walk) all the way home.
- 4. We be (talk) to a reporter, said Jane and Rob.
- 5. They have (play) basketball in the gym.
- 6. Mark and Jesse said Our class have (learn) about verbs.

• Remember that an irregular verb has a special meaning to show the past tense.

### Rewrite these sentences in the past tense.

- **1.** We go to the zoo often during the summer.
- 2. We see a special bird exhibit.
- **3.** The colorful birds sing loudly.
- **4.** They eat worms and seeds.
- **5.** I do visit the zoo often.

### Finish each sentence with the correct past-tense form of the verb.

- **6.** We \_\_\_\_\_ to the zoo one morning. come came
- **7.** We \_\_\_\_\_ the polar bears being fed. see saw
- **8.** The zoo attendants \_\_\_\_\_ many say said animals live there.
- **9.** She carefully \_\_\_\_\_ the food to give gave the bears.
- **10.** The bears \_\_\_\_\_ with their big paws. eat ate

**Irregular Verbs** 

- An irregular verb has a special spelling to show the past tense.
- Some **irregular verbs** have a special spelling when used with the helping verb *have*.

| PRESENT PAST PAST              | ,            |
|--------------------------------|--------------|
| I do I did I have              | done         |
| you see you saw you ha         | ave seen     |
| she comes she came she ha      | as come      |
| we go we went we ha            | ive gone     |
| they bring they brought they h | nave brought |
| I run I ran I have             | run          |
| he gives he gave he has        | s given      |
| we sing we sang we ha          | ive sung     |
| they begin they began they h   | nave begun   |
| I eat I ate I have             | e eaten      |
| it grows it grew it has        | grown        |

## Write the correct past-tense form of the verb to finish the sentence.

| 1. come          | People              | to the zoo.                                |
|------------------|---------------------|--|
| <b>2.</b> see    | They                | all the different animals.                 |
| <b>3.</b> sing   | The birds had       | for them a thousand times.                 |
| <b>4.</b> go     | They                | without thinking about the zoo's problems. |
| <b>5.</b> grow   | They                | bigger and bigger each year.               |
| <b>6.</b> bring  | She hasattention.   | the zoo's problems to people's             |
| <b>7.</b> run    | The newspaper       | her letter.                                |
| <b>8.</b> give   | Angel               | a dollar to help the zoo.                  |
| <b>9.</b> do     | Other people have _ | the same thing.                            |
| <b>10.</b> begin | Now the zoo has     | to fix its problems.                       |
|                  |                     |  |

- A present-tense verb tells what happens now.
- A past-tense verb tells about an action that already happened.
- A verb in the future tense tells about an action that is going to happen. To write about the future, use the special verb will.
- An irregular verb has a special spelling to show the past tense.
- Some irregular verbs have a special spelling when used with the helping verb have.

### Rewrite the sentences using the correct form of the verb in parentheses.

- **1.** I have (go) to the zoo twice before.
- 2. My little brother Jeff (come) to the zoo with us.
- **3.** He (run) as fast as he could to see the chimpanzees.
- 4. I have never (see) him look so surprised.
- **5.** Jeff (sing) a song back to the chimps.
- **6.** The zoo workers had (give) the chimps bananas.
- 7. The chimps have (eat) bananas before.
- 8. I have never (see) Jeff laugh so hard!

| Name     |  |  |
|----------|--|--|
| 1 101110 |  |  |

**Proofreading** 

- An irregular verb has a special spelling to show the past tense.
- Some irregular verbs have a special spelling when used with the helping verb *have*.

### Proofread the paragraphs. Circle any incorrect irregular verbs.

In class, we read about Angel Arellano. She seen that the Chaffee Zoo was having money problems. She worried about the animals at the zoo. She wrote a letter to her local newspaper. It bringed attention to the zoo. Angel have a suggestion. She has gave a dollar to the zoo. She hoped everyone else would give a dollar, too. People begun to donate money. It helped the zoo survive.

We wondered what we could change. If we all given a dollar, who could we help?

#### **Writing Activity**

Test: Irregular Verbs

## Choose the verb form that goes with have or had. Mark your answer.

- 1. We have \_\_\_\_\_ on trips to the zoo.
  - a. gone

- c. went
- **2.** I had \_\_\_\_\_ something special there this time.

b. go

a. done

b. do

- c. did
- 3. The zoo keepers had \_\_\_\_\_ us a tour of the zoo.
  - a. give

b. given

- c. gave
- **4.** My friends and I have \_\_\_\_\_ how the zoo workers keep the zoo running.
  - a. see

b. seen

- c. saw
- 5. They had \_\_\_\_\_ to the end of the tour and thanked the zoo keepers.
  - a. comes

b. came

c. come

### Choose the correct past-tense form.

- **6.** Yesterday we \_\_\_\_\_ to the zoo to see the new panda bears.
  - a. go

b. gone

- c. went
- 7. The bears \_\_\_\_\_\_ to the zoo from China.
  - a. come

b. came

- c. comes
- **8.** The people there \_\_\_\_\_ the bears as a gift to our zoo.
  - a. give

b. given

- c. gave
- 9. I \_\_\_\_\_ the bears in their new zoo habitat.
  - a. see

b. seen

- c. saw
- 10. They \_\_\_\_\_ bamboo shoots and stared at us.
  - a. ate

b. eat

- c. eaten
- **11.** We were pleased that we \_\_\_\_\_ to the zoo.
  - a. come

b. came

- c. comes
- 12. Other plants and trees \_\_\_\_\_ in the habitat.
  - a. grows

b. grew

c. grown


| Name        |  |  |  |
|-------------|--|--|--|
| 13(1)(1)(E) |  |  |  |
|             |  |  |  |

**Review: Irregular Verbs** 

- An irregular verb has a special spelling to show the past tense.
- Some **irregular verbs** have a special spelling when used with the helping verb *have*.

# Look at the picture and read the paragraph. Look for mistakes with past-tense verbs. Rewrite the paragraph on the lines below.

Our zoo have a special event last week. It stayed open late one night. We had never see the zoo in the dark. My family gone that night. We bring our friends Jake and Shana, too. The elephants and giraffes was still awake.



Name.

- A contraction is a shortened form of two words.
- An apostrophe (') shows where one or more letters have been left out. In most contractions with *not*, the apostrophe takes the place of o.

| is not   | isn't   | have not | haven't |
|----------|---------|----------|---------|
| are not  | aren't  | had not  | hadn't  |
| was not  | wasn't  | do not   | don't   |
| were not | weren't | does not | doesn't |
| has not  | hasn't  | did not  | didn't  |

• Can't and won't are different. The apostrophe in can't takes the place of two letters: n and o. In won't, three letters disappear and the o changes position

cannot can't will not won't

### Circle the contraction in each sentence. Write the words that form the contraction.

- 1. I don't have my own room yet.
- 2. We didn't have time to finish it.
- 3. I can't get any peace and quiet! \_\_\_\_\_
- 4. I won't complain. \_
- 5. We haven't much left to do. \_\_\_\_\_
- **6.** Dad just hasn't had time to finish my room. \_\_\_\_\_
- 7. We weren't expecting a difficult task! \_\_\_\_\_
- 8. I hadn't known much about a building before now.
- **9.** We aren't going to quit. \_\_\_\_\_
- **10.** It doesn't take long if we work together. \_\_\_\_\_

| Name  |  |  |
|-------|--|--|
| NUITE |  |  |
|       |  |  |

**Contractions** 

- A contraction is a shortened form of two words
- An apostrophe (') shows where one or more letters have been left out. In most contractions with not, the apostrophe takes the place of o.

# Rewrite each sentence using a contraction in place of the underlined verb and *not*.

- 1. I did not want to share a room with my brothers.
- 2. There was not enough space for all of us.
- 3. There is not a place in the house for me to call my own.
- **4.** At first, we were not sure what to do.
- **5.** "I <u>do</u> <u>not</u> mind using the storage room," I told Mom.
- 6. "I will not mind," said Mom.
- 7. I have not had a room of my own yet.
- 8. I was not sure how to fix it up.
- **9.** I will not have a bed until tomorrow.

 An apostrophe takes the place of letters left out of a contraction.

Rewrite these sentences. Add apostrophes to the contractions.

- 1. My part of the room isnt like my sisters' part.
- 2. You cant find any empty space on her walls.
- **3.** There isnt room for another poster or photograph.
- 4. There arent any posters or pictures on my wall.
- **5.** I dont need anything but paint and a brush.
- 6. I didnt paint pictures.
- 7. I havent painted anything but colorful shapes.
- 8. Eileen and Leah say it doesnt make sense.
- 9. I hadnt meant for my wall to look perfect.
- 10. I wont mind as long as its my very own space.

| Name |  |  |
|------|--|--|
|      |  |  |
|      |  |  |

**Proofreading** 

- A contraction is a shortened form of two words.
- An apostrophe (') shows where one or more letters have been left out.

# Proofread these paragraphs. Circle any contractions that are not correctly written. Add the apostrophes where they belong.

Its very difficult to share a room. You dont have any space of your own. You cant ever have the whole place to yourself. I had this problem. I shared my room with my brothers. They came in and played when I tried to do homework. We fought all the time. I didnt have a way to get away from everyone!

Then I had an idea. Our attic hadnt been used much. Mom and Dad said that they werent planning to use all the space. I cleared out an area in the attic. I put up curtains to make it private. I found old furniture that wasnt being used. Suddenly I had an office. Its my own special place. Best of all, my brothers and I arent fighting anymore! So if you havent got a place of your own, look around. There might be a special place just waiting for you to find it!

### Writing Activity

| Write a short poem that describes a space of your own. Use at east two contractions. |  |  |  |  |  |  |
|--|--|--|--|--|--|--|
|  |  |  |  |  |  |  |
|  |  |  |  |  |  |  |
|  |  |  |  |  |  |  |
|  |  |  |  |  |  |  |

contractions.

At Home: Have your child write six lines of dialogue that use

Name\_

**Test: Contractions** 

### Write the contraction for each pair of words.

- 1. does not
- **2.** will not \_\_\_\_\_
- 3. cannot
- 4. have not
- **5.** are not \_\_\_\_\_
- **6.** did not \_\_\_\_\_
- **7.** is not \_\_\_\_\_
- **8.** do not \_\_\_\_\_
- **9.** were not \_\_\_\_\_\_
- **10.** has not \_\_\_\_\_
- **11.** had not \_\_\_\_\_
- **12.** was not \_\_\_\_\_

### Write the words that form the contraction in each sentence.

- **13.** I hadn't ever lived alone. \_\_\_\_\_
- **14.** I don't remember ever being alone. \_\_\_\_\_
- **15.** I wasn't sure what a room of my own would be like. \_\_\_\_\_
- **16.** Now I can't imagine going back to sharing! \_\_\_\_\_
- 17. How come you haven't had that problem? \_\_\_\_\_
- 18. I didn't get much furniture.
- **19.** My room doesn't have any pictures on the walls. \_\_\_\_\_\_
- **20.** My sisters aren't allowed to barge into my room \_\_\_\_\_

| Name    |  |  |
|---------|--|--|
| 11U1115 |  |  |

**Review: Contractions** 

- A contraction is a shortened form of two words.
- An apostrophe (') shows where one or more letters have been left out.

#### **Mechanics**

- Add an apostrophe to take the place of the letters left out of a contraction.
- Add an apostrophe to take the place of the letter o in words with not to form a contraction.
- Remember that sometimes an apostrophe takes the place of more than one letter in words with not.

#### Write the correct contraction on the line.

- 1. I havent lived in my new room long.
- 2. We did not finish writing the poem. \_\_\_\_\_
- 3. I have a lamp but dont have a table for it.
- **4.** Jill has not given in her homework \_\_\_\_\_
- **5.** My chair is nice, but it does not have any pillows. \_\_\_\_\_
- **6.** The sun isnt that hot today. \_\_\_\_\_
- 7. She will not go to the doctor today. \_\_\_\_\_
- **8.** After eating we were not able to swim. \_\_\_\_\_



**Unit Review: Verbs** 

# Read the passage and look at the underlined parts. Is there a mistake? If so, how do you correct it? Mark your answer.

It was a hot July afternoon. We was trying to make strawberry shortcake.

(1)

We had never made one before. The kitchen was very warm, though. Steve said the butter was melting. Beth said that *she* was melting! The oven was making the room even hotter. We were eating the cake in front of a fan. Next

(2)

time, we will wait for a cool day!

- 1. A. Change was to is.
  - **B.** Change was to am.
  - **C.** Change was to were.
  - D. No mistake.
- 2. E. Change was to is.
  - **F.** Change was to am.
  - G. Change was to were.
  - H. No mistake.

The annual block party were on July 4 this year. There were more people (3)

there than ever before. Our family were in charge of games and contests.

We had a lot of great ideas. My favorites were the relay race and the pet beauty contest. They were fun!

- 3. A. Change were to is.
  - B. Change were to was.
  - C. Change were to are.
  - D. No mistake.
- **4. E.** Change were to was.
  - **F.** Change were to am.
  - G. Change were to be.
  - H. No mistake.

Our zoo had a big party. It was a way to raise money to improve the zoo. I went with my family. Our next door neighbors comed with us.

(5)

We were gave a special tour of the zoo. We saw how they take care of the (6)

animals every day. We plan to go back again soon!

- **5. A.** Change *come* to *comes*.
  - B. Change come to camed.
  - C. Change comed to came.
  - D. No mistake
- **6. E.** Change gave to given.
  - F. Change gave to gaved.
  - **G.** Change gave to gives.
  - H. No mistake

My family had just moved into our new house. We hadn't unpacked much yet. The rooms didn't have any furniture. There isn't any pictures on the walls.

(7)

The windows didn't have any curtains or blinds. Mom said it would take a lot of work to put it all together. <u>I weren't complaining, though.</u> For the first (8)

time, I was going to have my own room!

- 7. A. Change isn't to wasn't.
  - **B.** Change *isn't* to *hasn't*.
  - C. Change isn't to weren't.
  - D. No mistake.
- 8. E. Change weren't to aren't.
  - F. Change weren't to isn't.
  - G. Change weren't to wasn't.
  - H. No mistake.

Name\_\_\_\_\_

**Singular Pronouns** 

- A pronoun is a word that takes the place of one or more nouns.
- A singular pronoun replaces a singular noun.
- First person singular pronouns are *I* and *me*; the second person singular pronoun is *you*; the third person singular pronouns are *he*, *she*, *it*, *him*, and *her*.

Example: *Boom Town* takes place in the 1800s. It takes place in the 1800s.

# Read the sentences. Write the singular pronoun or pronouns you find in each sentence.

- 1. James gave me the book Boom Town.
- 2. He says it makes him want to live back in the Old West.
- 3. I read it from cover to cover in one afternoon.
- 4. I will tell you that it is about a girl named Amanda.
- 5. She starts a pie-selling business.
- 6. Many people buy pies from her. \_\_\_\_\_
- 7. I read how she gets other people to start businesses and help the town.
- 8. It makes me want to start a business, too! \_\_\_\_\_
- 9. Maybe I could open a bakery.
- 10. I could open it with my mom. \_\_\_\_\_

Name\_\_\_\_\_

**Plural Pronouns** 

• Plural pronouns are we, you, they, us, and them.

Read each pair of sentences. Replace the underlined word or words with a plural pronoun. Use clues in the sentences to help you decide.

- 1. James, Sarah, and I decided to start a cookie business.
- 2. Have you and your friends ever tried to start a business?
- 3. James and Sarah made the cookies.
- 4. I painted signs while I waited for James and Sarah. \_\_\_\_\_
- 5. Then there was a phone call for James, Sarah, and me.
- 6. James, Sarah, and I had our first customers! \_\_\_\_\_
- 7. The cookies were still warm from the oven.
- 8. Sarah carefully wrapped the cookies. \_\_\_\_\_
- 9. James, Sarah, and I delivered the cookies to our customers.
- **10.** The people were delighted and promised to order more.

Mechanics

Name.

- A **proper noun** names a special person, place, or thing.
- A proper noun begins with a capital letter.
- The pronoun *I* is always capitalized.

Rewrite each sentence correctly. Write each proper noun and / with a capital letter.

- **1.** In the book *Boom Town*, amanda starts a pie-selling business.
- 2. Like amanda, i live in california.
- **3.** My family has a bakery in the town of marlton.
- **4.** It is called the little red bakery.
- **5.** It is in a red building on maple street.
- 6. My brother chris works there with mom and dad.
- 7. Our biggest seller is a pie called the incredible peach experience.
- **8.** I like to bring my friends steve and rebecca to the bakery.

**Proofreading** 

- A **pronoun** is a word that takes the place of one or more nouns.
- A **singular pronoun** replaces a singular noun. A **plural pronoun** replaces a plural noun or more than one noun.
- Singular pronouns are I, you, he, she, it, me, him, and her.
- Plural pronouns are we, you, they, us, and them.

#### Proofread the paragraph. Circle any incorrect pronouns.

We recently read *Boom Town*. They is the story of a girl named amanda. Her helped her town grow by starting a pie business. Us decided to try the gooseberry pie recipe in the book. Mom suggested using blueberries instead. Then Mom thought there wasn't enough sugar. Him kept adding more. I thought there weren't enough berries. You piled them so high that there wasn't enough dough to cover them. Then me forgot to turn on the oven. No wonder the pie took so long to bake!

Rewrite the paragraph with the correct propouns. Make sure all

| proper nouns and <i>I</i> are capitalized. |  |  |  |  |  |  |
|--|--|--|--|--|--|--|
|  |  |  |  |  |  |  |
|  |  |  |  |  |  |  |
|  |  |  |  |  |  |  |
|  |  |  |  |  |  |  |
|  |  |  |  |  |  |  |
|  |  |  |  |  |  |  |
|  |  |  |  |  |  |  |
|  |  |  |  |  |  |  |
|  |  |  |  |  |  |  |
|  |  |  |  |  |  |  |

1. Have you read about Amanda and her pie business?

2. She started making gooseberry pies for the settlers in California.

3. They bought many pies from Amanda.

4. The settlers in her town realized there was a need for other businesses.

5. Amanda helped them think of ideas. \_\_\_\_\_

6. Soon they had built a busy town.

B. Underline the pronoun in each sentence. Then write S if it is singular or P if it is plural.

7. We visited a museum over the weekend. \_\_\_\_\_

**8.** The guide showed us how people lived during the California Gold Rush.

**9.** She said that towns sprang up where people searched for gold.


**10.** I had read about the Gold Rush in the book *Boom Town*.

11. It has become one of my favorite books. \_\_\_\_\_

12. We read it during class \_\_\_\_\_

- A **pronoun** is a word that takes the place of one or more nouns.
- A pronoun must match the noun that it replaces.
- Singular pronouns are I, you, he, she, it, me, him, and her.
- Plural pronouns are we, you, they, us, and them.

Look at the pictures. Read the sentences. Replace the underlined word with the correct pronoun.



- 1. Her moved to California.
- 2. Amanda baked pies for they. \_\_\_\_\_
- 3. Them bought Amanda's pies. \_\_\_\_\_
- 4. Amanda's brothers helped she. \_\_\_\_\_
- 5. The pie business kept she busy. \_\_\_\_\_
- 6. Amanda gave he an idea.
- 7. Him opened a trading post.
- 8. People said, "Look how Amanda's pies have helped we!"

- Use a subject pronoun as the subject of a sentence.
- I, you, he she, it, we, and they are subject pronouns.

Read the sentences. Choose the correct pronoun in parentheses to complete each sentence. Write the pronoun.

- 1. My brother, sister, and \_\_\_\_\_ visited our (me, I) aunt's farm this summer.
- **2.** \_\_\_\_\_ was very different from where we live. (It, Them)
- 3. \_\_\_\_\_ each had our favorite animals. (Us, We)
- **4.** \_\_\_\_\_ liked the roosters in the yard. (He, Him)
- **5.** \_\_\_\_\_ preferred the little goats. (Her, She)
- **6.** Have \_\_\_\_\_ ever seen a baby goat? (you, your)
- **7.** \_\_\_\_\_ followed us around like puppies. (They, Them)
- **8.** Could \_\_\_\_\_ have one as a pet? (we, us)
- 9. My aunt says \_\_\_\_\_ eat a lot. (they, them)
- **10.** \_\_\_\_\_ feeds them three times a day. (Her, She)
- **11.** "Why don't \_\_\_\_\_ ask Uncle Ben for help?" (your, you) I asked.
- **12.** "\_\_\_\_\_ is busy feeding the cows," she said. (He, Him)

- Use an **object pronoun** after an action verb or after a word such as *for, at, of, with,* or *to*.
- Me, you, him, her, it, us, and them are object pronouns.

Read the sentences. Choose the correct pronoun in parentheses to complete each sentence. Write the pronoun.

- 1. Ms. Robinson read \_\_\_\_\_\_ Beatrice's Goat. (us, we)
- 2. It is about a girl named Beatrice and the goat given (her, she)

to \_\_\_\_\_.

3. The story showed how Beatrice's family took the (it, its)

goat's milk and sold \_\_\_\_\_\_ to raise money.

4. Beatrice's family used the money to send (her, she)

\_\_\_\_\_ to school.

- **5.** Josh listened to the story with \_\_\_\_\_\_. (I, me)
- **6.** I told \_\_\_\_\_ I had met some goats last (he, him) summer at a farm.
- 7. We played with \_\_\_\_\_ a lot while we were there. (they, them)
- 8. "I will show \_\_\_\_\_\_ a picture of a baby goat," I said. (you, your)

© Macmillan/McGraw-Hill

- Use a **subject pronoun** as the subject of a sentence.
- I, you, he, she, it, we, and they are subject pronouns.
- Use an **object pronoun** after an action verb or after a word such as for, at, of, with, or to.
- Me, you, him, her, it, us, and them are object pronouns.

Replace each underlined word or group of words in each sentence with the correct subject or object pronoun. Write the new sentences.

- 1. Mom and Dad took Tim and me to a petting zoo.
- 2. A sign explained how to behave with the animals.
- 3. Tim petted a baby goat.
- **4.** Two other goats came along and poked at Tim and me.
- **5.** Mom told Tim that they were looking for food.
- 6. Tim said to Mom and me, "I hope they don't think I'm lunch!"
- **7.** Dad took a picture of Tim and the goats.
- 8. Should I send you and Grandma a picture of the goats?

**Proofreading** 

- Use a **subject pronoun** as the subject of a sentence.
- I, you, he, she, it, we, and they are subject pronouns.
- Use an **object pronoun** after an action verb or after a word such as *for, at, of, with,* or *to*.
- Me, you, him, her, it, us, and them are object pronouns.

# Proofread the paragraphs below. Circle any pronouns that are used incorrectly.

My class read a book called *Beatrice's Goat*. Us learned how the gift of a goat from Heifer International helped Beatrice go to school. The book had an influence on we all. Everyone wanted to do something to help others.

We decided to make and sell farm animal pins. Everyone in town loved they. Them helped the class raise a lot of money. We were glad to give the money to Heifer International. We felt good—we were helping they. Maybe yous can help someone, too!

Rewrite the paragraph Write the propouns correctly

Test: Subject and **Object Pronouns** 

### Read the first sentence in each set. One of the four sentences that follow it correctly replaces the underlined words. Circle the correct sentence.

- 1. Our goat Annie lives in the small barn behind our house.
  - **A.** They lives in the small barn behind our house.
  - **B.** You lives in the small barn behind our house.
  - C. Them lives in the small barn behind our house.
  - **D.** It lives in the small barn behind our house.
- 2. Annie eats breakfast with my family every morning.
  - **A.** She eats breakfast with us every morning.
  - **B.** Her eats breakfast with us every morning.
  - **C.** We eats breakfast with her every morning.
  - **D.** They eats breakfast with us every morning.
- **3.** Dad listens for Annie's hooves tapping on the porch.
  - **A.** We listens for it tapping on the porch.
  - **B.** He listens for them tapping on the porch.
  - **C.** He listens for they tapping on the porch.
  - **D.** I listens for her tapping on the porch.
- **4.** My parents feed Annie a mix of different foods.
  - **A.** Us feed them a mix of different foods.
  - **B.** They feed him a mix of different foods.
  - **C.** You feed us a mix of different foods.
  - **D.** They feed her a mix of different foods.
- **5.** Goats will eat anything yous give them!
  - **A.** We will eat anything you give them!
  - **B.** She will eat anything you give them!
  - **C.** It will eat anything we give them!
  - **D.** They will eat anything you give them!

- Use a **subject pronoun** as the subject of a sentence.
- I, you, he, she, it, we, and they are subject pronouns.
- Use an **object pronoun** after an action verb or after a word such as for, at, of, with, or to.
- Me, you, him, her, it, us, and them are object pronouns.

### Look at the pictures. Proofread and rewrite the sentences correctly.

1. What do yous know about goats? Them have lived with we for a long time. People herded it as far back as 12,000 years ago.



2. Explorers took goats on long ocean trips. Them kept they for fresh milk. Them found it was easy to take care of it.



**3.** A goat will not really eat a tin can. This goat is just testing its. Them are curious about they.



- A possessive pronoun takes the place of a possessive noun. It shows who or what owns something.
- Some possessive pronouns are used before nouns. These include my, your, his, her, its, our, and their.

### Write the possessive pronoun on the line.

- 1. Riverbank State Park in New York City is famous for its carousel.
- 2. Milo Mottola told people about his idea for the carousel.
- 3. He asked his art students to draw animals for the carousel.
- 4. Their designs were used to make the carousel. \_\_\_\_\_\_
- 5. Our class plans to take a trip to the park. \_\_\_\_\_
- 6. Lily wants to see the animal designed by her cousin. \_\_\_\_\_
- 7. My mother told me to take a picture of the carousel. \_\_\_\_\_
- 8. Will your class go on any trips this year? \_\_\_\_\_
- 9. This is the first trip for our class this year.
- **10.** My father is going on the trip with us. \_\_\_\_\_

Name\_\_\_\_\_

**Possessive Pronouns** 

• Some possessive pronouns can stand alone. These include mine, yours, his, hers, its, ours, yours, and theirs.

Read the sentences and the possessive pronouns in parentheses. Write the correct possessive pronoun.

- **1.** The students in \_\_\_\_\_ class are designing (our, ours) carousels.
- 2. I am almost finished with \_\_\_\_\_\_. (my, mine)
- 3. Did you finish \_\_\_\_\_? (your, yours)
- 4. Nina and Nick showed me \_\_\_\_\_\_ designs. (their, theirs)
- **5.** Nina used dinosaurs in \_\_\_\_\_\_. (her, hers)
- **6.** Nick put only birds in \_\_\_\_\_ carousel. (his, their)
- 7. I liked both of \_\_\_\_\_\_ (their, theirs)
- 8. Each carousel had \_\_\_\_\_ own style. (its, their)
- **9.** \_\_\_\_\_ carousel would be different from anyone else's design. (Your, Yours)
- **10.** All of \_\_\_\_\_ are different. (our, ours)
- **11.** I hope the teacher likes \_\_\_\_\_! (my, mine)
- 12. \_\_\_\_\_ class has worked really hard. (Our, Ours)

Macmillan/McGraw-Hill

- A possessive pronoun can replace a possessive noun.
- Use these possessive pronouns before nouns: my, your, his, her, its, our, their.
- Use these possessive pronouns alone: mine, yours, his, hers, its, ours, theirs.

#### Circle the correct possessive pronoun in the parentheses.

- 1. Mrs. Parker asked (her, hers) students to design a carousel.
- 2. The students are all drawing (their, theirs) favorite animals.
- 3. Mario said (his, his's) is the elephant.
- 4. Tomas and Kwan said (their, theirs) is the crocodile.
- 5. Some of us are using (our, ours) imaginations to create interesting animals.
- 6. (My, Mine) animal is a green tiger with wings.
- 7. I colored (its, it's) wings purple.
- **8.** David says (your, yours) drawing is the best.
- 9. We like (your, yours) a lot, too.
- 10. I told Sola (her, hers) is very colorful.

**Proofreading** 

- A possessive pronoun takes the place of a possessive noun. It shows who or what owns something.
- Some possessive pronouns are used before nouns. These include *my*, *your*, *his*, *her*, *its*, *our*, *your*, and *their*.
- Some possessive pronouns can stand alone. These include *mine, yours, his, hers, its, ours,* and *theirs*.

## Rewrite this journal entry. Be sure to correct the pronouns and nouns.

We visited ours relatives in New York City this summer. Mine cousin Tracy took we to Riverbank State Park, along the Hudson River. Her showed us an unusual carousel in the park. The octopus had two heads. The zebra was plaid. The lion was green. She explained that the carousels animals were all designed by local kids. Tracy pointed out how the artists signature is engraved beneath each animal.

| Name |  |  |
|------|--|--|
|      |  |  |

**Test: Possessive Pronouns** 

- A. Write yes if the underlined word is a possessive pronoun. Write no if the underlined word is not a possessive pronoun.
  - 1. Milo Mottola asked kids in his neighborhood to design the carousel.
  - 2. The kids became Mottola's art students.
  - 3. He chose 32 of their drawings for the actual carousel.
  - 4. All the students hoped that one of theirs would be chosen.
  - 5. The artist's signature was engraved beneath each of the animals.
- B. Write yes if the underlined word is the correct possessive pronoun. Write no if the underlined word is not the correct possessive pronoun.
  - 6. Our class took a trip to an amusement park. \_\_\_\_\_
  - 7. Mine favorite ride is the roller coaster. \_\_\_\_\_
  - 8. Cara said that hers is the waterslide. \_\_\_\_\_
  - 9. George said his's is the carousel.
- **10.** I said I would try their favorites if they would try mine.

| Name |  |  |
|------|--|--|
|      |  |  |

Review: Possessive Pronouns

- A possessive pronoun takes the place of a possessive noun. It shows who or what owns something.
- Some possessive pronouns are used before nouns. These include *my*, *your*, *his*, *her*, *its*, *our*, *your*, and *their*.
- Some possessive pronouns can stand alone. These include mine, yours, his, hers, its, ours, and theirs.

Read each sentence. Then write each one with the correct possessive pronoun.

- 1. What is yours favorite thing to do on a vacation?
- 2. Mine family visits a different theme park every summer.
- 3. Sam has his' own idea of the perfect theme park.
- 4. There would be only roller coasters in his's.
- 5. Sandra said that her would have water rides and a zoo.
- 6. I would have a mix of everything in mine's.
- 7. That ride is fun because of it's fast speed.
- 8. Next vacation my sister and I will visit ours favorite theme park.
- 9. What will you do on your?
- **10.** The Johnsons go to the beach on theirs vacation.

Agreement

- A present-tense verb must agree with its subject pronoun.
- Add -s or -es to most action verbs when you use the pronouns he, she, and it.
- Do not add -s or -es to an action verb in the present tense when you use the pronouns I, we, you, and they.

#### Choose the correct verb to complete each sentence. Write the verb.

- 1. I (deliver, delivers) newspapers every day with my brother.
- 2. Some days it (rain, rains).
- 3. Then we (get, gets) a ride from Mom. \_\_\_\_\_
- **4.** She (drive, drives) from house to house. \_\_\_\_\_
- 5. I (open, opens) the window of the car. \_\_\_\_\_
- **6.** He (throw, throws) the newspapers onto the driveways.
- 7. It (take, takes) less time on sunny days. \_\_\_\_\_
- 8. Then we (walk, walks) down the streets and see our customers.
- **9.** They (wave, waves) to us. \_\_\_\_\_
- **10.** Do you (read, reads) a newspaper every day? \_\_\_\_\_

Pronoun-Verb Agreement

- A present-tense verb must agree with its subject pronoun.
- Add -s or -es to most present-tense action verbs when using the pronouns *he*, *she*, and *it*.
- Do not add -s or -es to most present-tense action verbs when using the pronouns *I, we, you,* and *they.*

### Circle the correct present-tense verb to complete each sentence.

- 1. I (work, works) on our school newspaper.
- 2. It (discuss, discusses) important issues in our community.
- 3. We (write, writes) many stories for our newspaper.
- 4. He (write, writes) the funniest stories each week.
- 5. You (learn, learns) many things when you work on a newspaper.
- **6.** She (help, helps) us to improve our writing.
- 7. They (know, knows) people who work at real newspapers.
- **8.** We (take, takes) photographs with a camera.
- 9. They (read, reads) newspapers every day.
- 10. You (like, likes) to read our interviews.

- A present-tense verb must agree with its subject pronoun.
- Add -s to most action verbs when you use the pronouns he, she, and it.
- Do not add -s to an action verb in the present tense when you use the pronouns *I*, we, you, and they.

### Write the correct present-tense verb to complete each sentence.

| <b>1.</b> We | the newspaper at the store. | (buy, buys) |
|--------------|-----------------------------|-------------|
|              |                             |             |

- **3.** She \_\_\_\_\_ the news section in the morning. (read, reads)
- **4.** It \_\_\_\_\_ readers what is happening in the city. (tell, tells)
- **5.** We \_\_\_\_\_\_ sections when we are done (trade, trades) reading.
- **6.** They \_\_\_\_\_ hard at the newspaper. (work, works)
- **7.** He \_\_\_\_\_\_ vocabulary words he does (circle, circles) not know.
- **8.** You \_\_\_\_\_\_ information from newspapers (get, gets) and magazines.
- 9. They \_\_\_\_\_ to talk about the news stories. (like, likes)
- 10. She \_\_\_\_\_ a computer when she writes. (use, uses)

| Name |  |  |
|------|--|--|
|      |  |  |
|      |  |  |

**Proofreading** 

- A present-tense verb must agree with its subject pronoun.
- Add -s or -es to most action verbs when you use the pronouns *he*, *she*, and *it*.
- Do not add -s or -es to an action verb in the present tense when you use the pronouns *I*, we, you, and they.

### Proofread the paragraph. Circle any verbs that do not agree with their pronouns.

This summer my's best friend and I are doing something new. We puts out our own newspaper every week. It be only four pages long, but it take a lot of time to do it well. I are in charge of the stories. Curt takes all the pictures. Each week, we has to find new stories for our paper. I talk to people in town. I looks for interesting things. He take his's camera everywhere. We has more pictures than pages!

### **Writing Activity**

| Rewrite the paragraph. Make sure the verbs agree with their pronouns. Fix any incorrect possessive pronouns. |   |  |  |  |
|--|---|--|--|--|
|  | _ |  |  |  |
|  | _ |  |  |  |
|  | _ |  |  |  |
|  | - |  |  |  |
|  | - |  |  |  |
|  | - |  |  |  |
|  | _ |  |  |  |

- **1. A.** We deliver the newspaper every day.
  - **B.** He folds the newspapers.
  - **C.** I toss the papers onto the porches.
  - **D.** They brings them inside.
- **2. A.** We read different sections of the newspaper.
  - **B.** I likes the movie reviews.
  - **C.** She enjoys the crossword puzzles.
  - **D.** On Sunday it takes all morning to read the paper.
- **3. A.** They read the newspaper.
  - **B.** It gives me information.
  - **C.** We learns about our community.
  - **D.** You get more knowledge about events.

B. Read the sentences. Choose the correct verb form to complete each sentence. Write the correct verb on the line.

- **4.** I \_\_\_\_\_ the editor of our school newspaper.
  - A. know

C. visits

B. likes

- **D.** are
- **5.** We \_\_\_\_\_ new stories every week.
  - A. has

C. creates

**B.** shows

- **D.** write
- **6.** They \_\_\_\_\_ news about our school.
  - A. says

C. give

B. is

**D.** presents

| Name |  |  |
|------|--|--|
|      |  |  |

Review: Pronoun-Verb Agreement

- A present-tense verb must agree with its subject pronoun.
- Add -s or -es to most action verbs when you use the pronouns *he, she,* and *it*.
- Do not add -s or -es to an action verb in the present tense when you use the pronouns *I*, we, you, and they.

Read each sentence aloud. Change the underlined verbs to make them agree with the subject pronouns. Write the sentences.

- 1. It take many people to put out a daily newspaper.
- 2. They needs to work quickly.
- 3. The newspaper seem new every day.
- 4. He pick stories for the front page.
- 5. She check facts in the stories.
- 6. I has an idea for a newspaper story.
- 7. He need to takes pictures.
- 8. We works hard to meets deadlines.

Name.

- A contraction is a shortened form of two words.
- An apostrophe ['] replaces letters that are left out.

$$I am = I'm$$

$$he is = he's$$

she is 
$$=$$
 she's

it is 
$$=$$
 it's

Rewrite each sentence and replace the underlined words with a contraction.

- 1. We are learning about animal homes.
- 2. They are different for each kind of animal.
- **3.** It is important for animals to have the right place.
- 4. I am fascinated by many of the animals' homes.
- **5.** My brother says that we have seen otters on the riverbank.
- **6.** He is hoping to see the otters come out of their home.
- **7.** We are bringing a camera to the river.
- **8.** You are going to get copies of all the pictures!

Pronoun-Verb Contractions

• Remember, a **contraction** is a shortened form of two words.

• An **apostrophe** ['] replaces letters that are left out.

Here are more contractions.

they have = they've it will = it'll

Underline the two words in each sentence that you can make into a contraction. Then write each sentence with the contraction.

- 1. We have seen two beavers building a home in our pond.
- 2. It will be fun to watch them work.
- 3. You will see them when you come over.
- 4. I have read about beavers and their homes.
- 5. She will find branches for their home.
- 6. He will build with branches and mud.
- 7. They will build an underwater door to their home.
- 8. They have lots of building to do!

Name.

- A contraction is a shortened form of two words. An apostrophe replaces letters that are left out. Examples: I'm, he's, it's, we'll, they've
- A possessive pronoun takes the place of a possessive noun. It shows who or what owns something. Examples: my, his, its, our, their

Circle the correct word to complete each sentence. Write C if the answer is a contraction and P if the answer is a possessive pronoun.

- 1. (Its, It's) possible that anmals live near your home. \_\_\_\_
- 2. (Your, You're) lucky if you find animals to watch. \_\_\_\_\_
- **3.** (I've, Iv'e) spent a lot of time watching animals near my home. \_\_\_\_\_
- **4.** We've seen birds build nests in the tree in (our, our's) yard. \_\_\_\_\_
- **5.** My neighbor said he's seen rabbit holes near (he's, his) house. \_\_\_\_\_
- **6.** Now (we're, were) watching a squirrel build a nest in a tree. \_\_\_\_\_
- 7. Mom said the squirrel wants to hide (it's, its) nuts in the nest. \_\_\_\_\_
- **8.** (Well, We'll) make sure to tell you when the nest is finished. \_\_\_\_\_
- **9.** (I'll, It'll) be fun to watch the squirrels work. —
- **10.** The animals look in the fields for (their, they're) food. \_\_\_\_\_

| Name |  |  |
|------|--|--|
|      |  |  |

**Proofreading** 

- A **contraction** is a shortened form of two words.
- An apostrophe ['] replaces letters that are left out.

#### Proofread the paragraph. Circle any incorrectly written contractions.

Im planning to become a zoologist someday. That's someone who studies animals. Until then I can learn a lot by watching and reading about animals. There are plenty of rabbits in our backyard. Theyve built their warren near our fence. Ive seen rabbits hop across the yard. Then suddenly theyre gone down the hole into the warren. I cant go down there, so I read about what its like inside.

### **Writing Activity**

| Rewrite the paragraph. Write each contraction with the apostrophe in the right place. Make sure possessive pronouns and contractions are used correctly. |  |  |  |  |  |  |
|--|--|--|--|--|--|--|
|  |  |  |  |  |  |  |
|  |  |  |  |  |  |  |
|  |  |  |  |  |  |  |
|  |  |  |  |  |  |  |
|  |  |  |  |  |  |  |
|  |  |  |  |  |  |  |
|  |  |  |  |  |  |  |
|  |  |  |  |  |  |  |

Pronoun-Verb Contractions

Name\_\_\_\_\_

A. Is the underlined contraction correctly written? Write yes if it is. Write no if it is not and then write the word correctly.

1. Were buying a new cage for our hamster. \_\_\_\_\_

2. Its going to have tunnels for him to crawl through. \_\_\_\_\_

3. He's going to have a lot of fun playing in the tunnels. \_\_\_\_\_

4. It'ill be like the tunnels he would dig in the desert. \_\_\_\_\_

5. I'm looking forward to seeing him play. \_\_\_\_\_

B. Write the contraction for the underlined words.

**6.** You are not going to believe this. \_\_\_\_\_

7. We have got an owl living in a tree in our yard. \_\_\_\_\_

8. It is the biggest bird I have ever seen. \_\_\_\_\_

9. You will have to come over and see it sometime.

**10.** My sister says she is going to videotape it flying. \_\_\_\_\_

11. I hope it will stay all summer.

12. It is very fun to watch it fly.

Review: Pronouns with Contractions

• A contraction is a shortened form of two words.

#### **Mechanics**

- An apostrophe takes the place of letters.
- Possessive pronouns do not have apostrophes.
- Do not confuse possessive pronouns with contractions.

Look at the picture. Read the sentences. Write the sentences correctly.



- 1. Its a picture of those two beaver's dam.
- 2. Theyve built it in the middle of the stream.
- 3. Itll block the flow of water.
- **4.** Theyre able to enter it from underwater.
- **5.** Theyll keep adding more branches and stones.

# Read each passage. Choose a word or group of words that belongs in each space. Circle your answer.

We read a book called *Boom Town*. It takes place in the 1800s. It is about a girl named Amanda. She starts her own business. Ms. Francis told (1) \_\_\_\_\_\_ that it is based on a true story. (2) \_\_\_\_\_ plan to look that up and find out what really happened.

- 1. A. I
  - B. they
  - C. we
  - D. us

- 2. E. I
  - F. me
  - G. us
  - H. she

Mom takes us to the library every Saturday morning. I like to walk through the aisles and look at the books. Then I decide which ones to take out. (3) \_\_\_\_\_\_ all seem very interesting. I don't know which to read first. I bring (4) \_\_\_\_\_\_ home. Then I read the first chapter of each one. That helps me decide the order.

- **3. A.** They
  - B. Them
  - C. Their
  - D. Theirs

- **4. E.** they
  - F. them
  - G. their
  - H. theirs

Jana waited at the line. (5) \_\_\_\_\_\_ stretched her muscles.

Then she bent down and tied her shoe. She heard the whistle and the race began. Jana ran as fast as she could. It took only seconds. Then

(6) \_\_\_\_\_\_ feet crossed the finish line. She had won the race!

- 5. A. She
  - B. She's
  - C. Her
  - D. Her's

- **6. E.** she
  - F. she's
  - G. her
  - **H.** her's

| N 1   |  |  |  |
|-------|--|--|--|
| Name  |  |  |  |
| NOTHE |  |  |  |
|       |  |  |  |

**Unit Review: Pronouns** 

The bus picks us up every morning at eight o'clock. It (7) empty when we first get on. Then at each stop, another friend gets on. We (8) \_\_\_\_\_ about everything that happened the night before. I am glad I get to ride the bus.

- **7. A.** am
  - B. is
  - C. has
  - **D.** have

- 8. E. talk
  - F. talks
  - G. talk's
  - H. talks'

Our plane landed late last night. I have never been on such a long flight. Then we (9) \_\_\_\_\_\_ to wait a long time for our luggage. We watched the circle of bags go around and around. I tried to find (10) \_\_\_\_\_. Then I jumped forward and grabbed them. At last, it was time to go home!

- 9. A. has
  - B. am
  - C. had
  - D. is

- **10. E.** our
  - F. our's
  - **G.** ours
  - H. ours'

We're going camping with our cousins this summer. I can't wait.

(11) \_\_\_\_\_ a lot of fun. They also know a lot about camping. That's important because (12) \_\_\_\_\_\_ never actually been camping. I wonder what it'll be like to sleep under the stars.

- **11. A.** They'd
  - B. They've
  - C. They're
  - D. They's

- **12. E.** we'll
  - F. we've
  - G. we're
  - H. we's

• An adjective is a word that describes a noun.

• An adjective tells what kind or how many.

What kind: We looked at the blue house.

How many: There were two trees in the yard.

# Draw one line under each adjective. Draw two lines under the noun that the adjective describes.

- 1. There is an empty house on our street.
- 2. We walk by the quiet house daily.
- 3. I try to look in the dark windows.
- 4. There are still several bushes in the yard.
- **5.** I saw a big crowd outside the yellow house.
- 6. Six men were fixing up the old house.
- 7. I thought I would make a good helper.
- **8.** Many people worked on the pretty house.
- **9.** I learned to hammer long nails.
- **10.** We gave the beautiful house to a family.
- **11.** We planted tall trees in the front.
- 12. The flat roof no longer leaks.

- An adjective tells what kind or how many.
- Use the articles *a* and *an* before singular nouns when referring to something general. Use *a* before a word starting with a consonant. Use *an* before a word starting with a vowel.
- Use *the* before a singular or plural noun when referring to something specific.

Complete each sentence with an article. Articles may be used more than once.

a an the

- 1. My family lives in \_\_\_\_\_\_ apartment building.
- **2.** We have lived in \_\_\_\_\_ building for five years.
- **3.** Our building is on \_\_\_\_\_ nice street.
- **4.** All \_\_\_\_\_ streets in my neighborhood are lined with trees.
- **5.** My brother and I share \_\_\_\_\_ room.
- **6.** Our little sister has \_\_\_\_\_ smallest bedroom.
- **7.** There is \_\_\_\_\_ orange rug on her bedroom floor.
- 8. We live near \_\_\_\_\_ park.
- 9. \_\_\_\_\_ park is very beautiful.
- 10. My best friend lives in \_\_\_\_\_\_ blue house nearby.
- **11.** Behind his house is \_\_\_\_\_ huge yard.
- 12. After school we play soccer with \_\_\_\_\_ old ball that I found.

- An abbreviation is a shortened form of a word. It begins with a capital letter and ends with a period.
- Capitalize and abbreviate titles before a name:

**Dr.** Brown, **Mrs.** Martin, **Mr.** Fox

 Abbreviate "Street" or "Avenue" if they are part of a name or specific address:

There are many cars on the street today. She lives at 21 Ocean St.

- Use a comma between the names of a city and state.
- Use a comma between the day and year in a date.

### Proofread the business letter. Draw a line through the mistakes and add the correct capitalization and punctuation.

5 Maple street Morristown nj 07960 April 16 2007

Ms Kim Masters Acme Builders 441 eagle rock avenue Roseland NJ 07068

Dear Ms Masters:

Thank you for meeting with Mister Jones, Doctor Thomas and me yesterday. We liked the house at 2120 riverview street very much. Mr Jones hopes to start repairs on the property in early June. I will call you tomorrow to discuss our plans.

Sincerely yours,

Dr. Mack Frost Homes for Everyone

| Name  |  |  |
|-------|--|--|
| NUITE |  |  |
|       |  |  |

**Proofreading** 

- An adjective tells what kind or how many.
- Use the articles a and an before singular nouns when referring to something general. Use a before a word starting with a consonant. Use an before a word starting with a vowel.
- Use *the* before a singular or plural noun when referring to something specific.

# Proofread the paragraph. Underline the adjectives. Circle any articles that are used incorrectly.

No one had lived in a old house on Cray Street for a long time. It was in bad shape. The porch sagged. A wall had fallen down inside. Then a community group bought the house. They were going to fix it and give it to an family in town. I helped clean up the rooms. I carried materials to a carpenters. I learned how to measure wood. Best of all, I got to pick out colors for a rooms! Everyone loves the room that I painted.

| jectives that will make the paragraph better. |  |  |                           |                            |  |
|---|--|--|---------------------------|----------------------------|--|
|   |  |  |                           |                            |  |
|   |  |  |                           |                            |  |
|   |  |  |                           |                            |  |
|   |  |  |                           |                            |  |
|   |  |  |                           |                            |  |
|   |  |  |                           |                            |  |
|   |  |  |                           |                            |  |
|   |  |  |                           |                            |  |
|   |  |  |                           |                            |  |
|   |  |  |                           |                            |  |
|   |  |  |                           |                            |  |
|   |  |  |                           |                            |  |
|   |  |  |                           |                            |  |
|   |  |  | make the paragraph better | make the paragraph better. |  |

| N laura a |  |  |
|-----------|--|--|
| Name      |  |  |

Test: Adjectives and Articles

# Find the adjective that tells what kind or how many. Write the adjective on the line.

- 1. I carried the heavy cans of paint.
- 2. The bright colors spilled out from the can.
- 3. We painted in broad strokes. \_\_\_\_\_
- 4. It took time for the wet paint to dry. \_\_\_\_\_
- **5.** The paint had a soft glow. \_\_\_\_\_
- **6.** The orange color is on the wall. \_\_\_\_\_
- 7. I held the wooden handle of the brush.

## Decide if a, an, or the belongs in the sentence. Write your answer on the line.

- **8.** I marked \_\_\_\_\_ inch on the piece of wood.
- 9. I looked in the toolbox for \_\_\_\_\_ saw.
- 10. Then I began to saw at \_\_\_\_\_ inch mark.
- 11. I drew \_\_\_\_\_ line across the board with a pencil.
- 12. I carefully cut \_\_\_\_\_ wood with my saw.
- 13. I hammered \_\_\_\_\_ nail in the wood.
- **14.** Then I evened out \_\_\_\_\_ edges.
- **15.** I closed \_\_\_\_\_\_ toolbox.

Review: Adjectives and Articles

- An adjective tells what kind or how many.
- Use the articles *a* and *an* before singular nouns when referring to something general. Use *a* before a word starting with a consonant. Use *an* before a word starting with a vowel.
- Use the before a singular or plural noun when referring to something specific.



# Correct each underlined article. Then write the sentences correctly. Insert adjectives before nouns.

- **1.** The house had the coat of paint.
- **2.** Ray planted flowers in front of a porch.
- **3.** Sandy raked leaves off <u>an</u> grass.
- 4. Bill painted numbers on an mailbox.

- Add -er to an adjective to compare two nouns.
- Add -est to an adjective to compare more than two nouns.

A spider's legs are longer than an ant's legs.

That is the biggest spider in the barn.

### Circle the correct adjective for each sentence.

- 1. I live in the (quieter, quietest) house on the street.
- 2. The living room is the (brighter, brightest) room of all.
- **3.** The sun is (warmer, warmest) in that room than anywhere else in the house.
- 4. It is (cooler, coolest) in the attic than outside in the yard.
- 5. Our attic is home to the (smaller, smallest) spiders I have ever seen.
- 6. One spider is (darker, darkest) than the others.
- 7. This spider here moves (faster, fastest) than that one.
- 8. It has the (thicker, thickest) legs of all the spiders.
- **9.** One spider web is (higher, highest) than every other web.
- **10.** Its (longer, longest) string reaches all the way down to the floor.
- **11.** I think spiders move (slower, slowest) than ants do.
- 12. My friend Juan is the (taller, tallest) student in our class.
- 13. That means I'm (shorter, shortest) than he is.
- 14. I talk (louder, loudest) than he does, though.
- **15.** We believe the (smarter, smartest) idea is to study every day.

Adjectives That Compare

- In adjectives ending in a consonant and y, change the y to i and add -er or -est.
- In adjectives ending in e, drop the e and add -er or -est.
- In adjectives that have a single vowel before a final consonant, double the final consonant and add -er or -est.

Change y to i:

happy

happier

happiest

Drop the e:

safe

safer

safest

Double the consonant:

hot

hotter

hottest

### Add -er or -est to each adjective. Write the correct form.

#### Add -er

- **1.** pretty \_\_\_\_\_
- **2.** blue \_\_\_\_\_
- **3.** big \_\_\_\_\_
- **4.** noisy \_\_\_\_\_
- **5.** red \_\_\_\_\_

#### Add -est

- **6.** white \_\_\_\_\_
- **7.** tiny \_\_\_\_\_
- **8.** pale \_\_\_\_\_
- **9.** large \_\_\_\_\_
- **10.** silly \_\_\_\_\_

## Write the correct form of each adjective in parentheses.

- 6. Charlotte was the (nice) \_\_\_\_\_ spider anyone knew.
- 7. The (busy) \_\_\_\_\_ worker in the barn was Charlotte.
- 8. Templeton was (lazy) \_\_\_\_\_ than Wilbur.
- 9. It was the (wet) \_\_\_\_\_ day anyone had ever seen.
- **10.** The fair was the (happy) \_\_\_\_\_ day of Wilbur's life.

| Adjective | Compares<br>Two | Compares More than Two |
|-----------|-----------------|------------------------|
| good      | better          | best                   |
| bad       | worse           | worst                  |
| many      | more            | most                   |

Proofread the sentences. Correct adjectives that are misspelled. Then write the sentences correctly.

- 1. Charlotte's Web is the bestest book I have ever read.
- 2. Trying to weave a web was Wilbur's baddest idea.
- 3. I think Charlotte was smarterer than other spiders.
- 4. With Charlotte's help, Wilbur felt more good than before.
- 5. My spider bite was worst than yours.
- 6. That is the more amazing spider I have ever seen.

**Proofreading** 

- Add -er to an adjective to compare two nouns and -est to compare more than two nouns.
- In adjectives ending in a consonant and y, change the y to i and add -er or -est.
- In adjectives ending in e, drop the e and add -er or -est.
- In adjectives that have a single vowel before a final consonant, double the final consonant and add -er or -est.

# Proofread these lines of dialogue. Circle any adjectives that are incorrectly used or misspelled.

I remember the worse thing that ever happened to me. I woke up before dawn and couldn't go back to sleep. I turned on the kitchen light and walked through the door. Suddenly, there was something on my face. It was the bigest, scaryiest spider web I had ever seen! I let out the louddest scream I had ever screamed. Then I started to laugh. After all, what was sillyer than getting upset about a spider web?

| ewrite the dialogue. Write the comparative adjectives correctly. |  |  |  |  |  |  |
|--|--|--|--|--|--|--|
|  |  |  |  |  |  |  |
|  |  |  |  |  |  |  |
|  |  |  |  |  |  |  |
|  |  |  |  |  |  |  |
|  |  |  |  |  |  |  |
|  |  |  |  |  |  |  |
|  |  |  |  |  |  |  |
|  |  |  |  |  |  |  |
|  |  |  |  |  |  |  |
|  |  |  |  |  |  |  |
|  |  |  |  |  |  |  |
|  |  |  |  |  |  |  |

### Read each sentence. Find the sentence that has an adjective that compares. Mark your answer.

- 1. a. Wilbur sleeps in the barn.
  - **b.** He keeps warm in the straw.
  - c. It is darker in the barn than outside.
  - **d.** The moon and stars light the sky.
- **2. a.** Charlotte works in the afternoon.
  - **b.** This is her fanciest web ever.
  - **c.** She writes a strange word in the web.
  - **d.** The strong threads shine in the sun.
- **3. a.** Wilbur thinks he can make a beautiful web.
  - **b.** Templeton ties a long string on Wilbur's tail.
  - c. Wilbur falls to the ground.
  - d. It is the silliest thing he has ever done.

### Read each sentence. Find the correct form of the adjective in parentheses.

- **4.** A spider's silk is (thin) than thread.
  - a. thiner
  - **b.** thinner
  - c. thiniest
  - d. thinniest
- **5.** Pigs are one of the (smart) animals in the world.
  - a. smarter
  - **b.** smartter
  - c. smarttest
  - d. smartest
- **6.** Sometimes dogs are the (hard) working farm animals.
  - **a.** harder
  - **b.** hardst
  - c. hardest
  - **d.** harddest

| Name     |  |  |
|----------|--|--|
| 1 101110 |  |  |

Review: Adjectives That Compare

- Add -er to an adjective to compare two nouns and -est to compare more than two nouns.
- In adjectives ending in a consonant and y, change the y to i and add -er or -est.
- In adjectives ending in e, drop the e and add -er or -est.
- In adjectives that have a single vowel before a final consonant, double the final consonant and add *-er* or *-est*.

With a partner, take turns reading each sentence aloud. Rewrite the sentences. Correct the underlined adjectives.

Charlotte climbed highest than Wilbur could reach.
 She worked in a sunnyer spot than her usual corner.
 She spun the longer thread Wilbur had ever seen.
 Templeton was the noisier member of the group.
 The words in the web were the stranger sight anyone had ever seen.
 Charlotte is the smarter spider I've ever read about.
 Charlotte is nice than the spider that bit me.
 A spider is much smallest than a pig.

Adverbs That Tell *How* 

- An adverb is a word that tells more about a verb.
- Adverbs can tell where, when, or how an action takes place.

#### Circle the adverb in each sentence.

- 1. Before a mission, astronauts prepare for their trip.
- 2. They work steadily on their tasks.
- **3.** They perform their duties tirelessly.
- 4. Their space ship flies up.
- 5. Astronauts must act quickly when they work.
- **6.** They try to perform every experiment correctly.
- 7. Soon they successfully complete their mission.
- 8. Then they return to Earth.
- 9. The astronauts climb down the space ship.
- **10.** Their friends listen excitedly to their adventures.

Name\_\_\_\_\_

Adverbs That Tell *How* 

Most adverbs that tell how an action takes place end in -ly
 quick + -ly = quickly
 Paul walks slowly.

Rewrite the sentences. Add -ly to the adjective in parentheses to form an adverb.

- 1. The shuttle launches (swift).
- 2. The crowd cheers (wild).
- **3.** The astronauts (immediate) get to work.
- 4. John Glenn checks his heartbeat (careful).
- **5.** The scientists follow his progress (eager).
- 6. They are (great) excited about the experiments.
- 7. Some of the shuttle's systems run (automatic).
- 8. The shuttle runs (perfect).

Name.

- An adjective is a word that describes a noun.
- An adverb is a word that describes a verb.

Read the sentences below. Circle the word that correctly completes each sentence. Write *adverb* or *adjective* to describe the word you circled.

- 1. John Glenn is a (great, greatly) American hero.
- 2. He (bold, boldly) orbited the earth in 1962.
- 3. It was an (important, importantly) moment in history.
- 4. In 1998, he volunteered to fly a (second, secondly) mission.
- **5.** He (cheerful, cheerfully) prepared for the flight.
- 6. Crowds cheered (loud, loudly) during takeoff.
- 7. The shuttle flew (speedy, speedily) across the blue sky.
- 8. Everyone (glad, gladly) welcomed the shuttle when it landed.

**Proofreading** 

• An adverb is a word that tells more about a verb.

Rewrite the paragraph. Write the adverts correctly

• Most adverbs that tell how an action takes place end in -ly.

### Proofread the paragraph. Circle any adverbs that are not correct.

I made my own space shuttle for a science project. I worked endless on it! First, I careful drew a design. Then I cut out pieces of cardboard. The pieces had to fit together perfect. I was sad when some didn't fit exact. But I just went back and tried again. This time everything slid easy into place. I used tape to hold it together secure. Next, I gentle added a string. Then I pulled it rapid through the air. It real looked like it was flying!

| ownto the paragraph. Write the adverse correctly. |  |  |  |  |
|---|--|--|--|--|
|   |  |  |  |  |
|   |  |  |  |  |
|   |  |  |  |  |
|   |  |  |  |  |
|   |  |  |  |  |
|   |  |  |  |  |
|   |  |  |  |  |
|   |  |  |  |  |
|   |  |  |  |  |
|   |  |  |  |  |
|   |  |  |  |  |
|   |  |  |  |  |
|   |  |  |  |  |
|   |  |  |  |  |
|   |  |  |  |  |
|   |  |  |  |  |
|   |  |  |  |  |
|   |  |  |  |  |
|   |  |  |  |  |
|   |  |  |  |  |

Test: Adverbs That Tell *How* 

# Change the word in parentheses to an adverb. Write the adverb on the line.

- 1. Rockets (powerful) \_\_\_\_\_ blast the shuttle into the air.
- 2. Then the rockets (neat) \_\_\_\_\_ fall away.
- **3.** The shuttle glides (graceful) \_\_\_\_\_ through space.
- **4.** It lands (smooth) \_\_\_\_\_ on an airstrip.
- **5.** Soon it (slow) \_\_\_\_\_ comes to a halt.
- **6.** The crowd cheers (loud) \_\_\_\_\_\_.
- 7. The crew (careful) \_\_\_\_\_ writes notes.


#### Underline each adverb.

- 8. The crew walks swiftly to the shuttle.
- 9. The crowd greets them wildly.
- 10. The astronauts wave enthusiastically.
- 11. The shuttle takes off quickly.
- **12.** The engines roar noisily.
- **13.** The mission goes perfectly.
- **14.** The fans are actually purring.
- 15. The seatbelts are fastened securely.

Review: Adverbs That Tell *How* 

- An adverb is a word that tells more about a verb.
- Most adverbs that tell *how* end in *-ly*. They are formed by adding *-ly* to an adjective.

Read the sentences. Write each underlined adjective correctly as an adverb.



- 1. At lift-off, the space shuttle seems to move slow. \_\_\_\_\_
- 2. But it is actual moving very fast. \_\_\_\_\_
- 3. In space, it seems to float graceful. \_\_\_\_\_
- 4. Meanwhile, the engines race powerful. \_\_\_\_\_
- 5. The winds around Earth roar loud. \_\_\_\_\_
- 6. The shuttle astronauts track the wind careful.
- 7. The experiments are running smooth. \_\_\_\_\_
- 8. The mission ends perfect.

Adverbs That Tell When

- Some adverbs tell when an action takes place.
- Adverbs that tell when include first, always, next, after, later, then, soon, early, today, tomorrow, yesterday.

## Draw one line under each adverb that tells when. Draw two lines under the verb it describes.

- 1. Helen and Fred always liked the Bronx Zoo.
- 2. Soon Helen told Fred he should work there.
- 3. Today Fred brought home a baby tiger.
- 4. First, Helen fed the baby tiger with a bottle.
- **5.** Next, she gave him a warm place to sleep.
- **6.** Soon he became big and strong.
- 7. Rajpur, Dacca, and Raniganj came later.
- 8. Then they had to go back to the zoo.
- 9. Helen saw them early in the morning.
- **10.** Tomorrow she will visit them.
- **11.** Now they are seen by many people.
- 12. Yesterday we saw the baby tigers.
- 13. We went home later.
- 14. Next, we did our homework.
- **15.** Let's return soon.

| Name |  |
|------|--|
|      |  |

Adverbs That Tell Where

- Some adverbs tell where an action takes place.
- Adverbs that tell where include there, outside, up, here, nearby, ahead, around, far, away, everywhere.

## Draw one line under each adverb that tells where. Draw two lines under the verb it describes.

- 1. The baby tigers didn't live outside.
- 2. They played inside.
- 3. The tigers roamed everywhere.
- **4.** They didn't go far from Helen, though.
- **5.** She stayed nearby and watched them.
- **6.** Dacca saw the curtains and climbed up.
- 7. Rajpur crawled around the sofa.
- **8.** Raniganj jumped ahead of the others.
- **9.** Finally, the tigers go away to the zoo.
- **10.** Helen and Fred moved the tigers there.
- **11.** They do not always stay inside.
- 12. I have been here before.
- 13. The tigers went everywhere with them.
- 14. The zoo was not far from my school.
- 15. We walked around the zoo.

Macmillan/McGraw-Hill

 Some words are used to help introduce a sentence. These words include well, yes, no, in fact, first, however, therefore.

 Use a comma after introductory words. Yes, I am going to the party.

In fact, I'll be the first person there.

### Rewrite each sentence. Add a comma after the introductory words in the sentences.

1. Yes we did enjoy our vacation.

2. No we did not go rafting.

**3.** However we did get a chance to visit a zoo.

4. Well I think I liked the baby tigers the best.

5. First we watched them sleeping.

**6.** Therefore it wasn't very exciting.

7. However we came back later and they were playing.

8. In fact that was my favorite part of the visit.

**Proofreading** 

- Some adverbs tell when an action takes place.
- Some adverbs tell where an action takes place.

### Proofread these paragraphs. Circle adverbs that tell when or where.

Today we met a zookeeper. Her name is Meg. Early in the day, Meg gave us a tour of the zoo. First we went outside. We saw the workers feed the animals there. Ahead we saw a sign for the nursery. We went inside. The zoo takes care of the baby tigers here. Two baby tigers arrived yesterday. They are awake now. It is fun to see them close to us. Wow it's late. Therefore we must go soon. However tomorrow I will look for books about baby tigers.

### **Writing Activity**

| Rewrite the paragraph. Add commas after introductory words. |  |  |  |  |
|---|--|--|--|--|
|   |  |  |  |  |
|   |  |  |  |  |
|   |  |  |  |  |
|   |  |  |  |  |
|   |  |  |  |  |
|   |  |  |  |  |
|   |  |  |  |  |
|   |  |  |  |  |
|   |  |  |  |  |
|   |  |  |  |  |
|   |  |  |  |  |

Name\_\_\_\_\_

Test: Adverbs That Tell When or Where

#### Choose the word in each sentence that is an adverb.

- 1. Today Fred brought home a baby tiger for Helen to help.
  - **a.** Today
- c. baby
- **b.** brought
- d. help
- **2.** Helen stayed nearby and watched the tiger sleep.
  - a. stayed
- c. watched
- **b.** nearby
- d. sleep

Decide which word in the sentence is a adverb that tells *when*. Mark your answer.

- **3.** First, the tigers slept there in the little box.
  - a. First

c. there

b. slept

- d. little
- 4. Fred and Helen will take them to live outside at the zoo soon.
  - a. take

- **C.** Z00
- **b.** outside
- d. soon

Decide which word in the sentence is an adverb that tells *where*. Mark your answer.

- **5.** Today one of the tigers wandered away.
  - **a.** Today
- c. wandered

**b.** one

- **d.** away
- 6. Then Helen found him outside.
  - a. Then

- c. found
- **b.** Helen
- d. outside

Name.

Review: **Adverbs That Tell** When or Where

- Some adverbs tell when an action takes place.
- Some adverbs tell where an action takes place.

#### **Mechanics**

- Some words are used to help introduce a sentence. These words include well, yes, no, in fact, first, however, therefore.
- Use a comma after introductory words.

Rewrite these sentences. Underline the adverbs that tell where or when. Put commas after any introductory words.

| 1. | First we saw the tigers sleeping.              |
|----|--|
| 2. | Well one tiger looked up.                      |
| 3. | In fact he turned around and stared at me!     |
| 4. | However there was a zookeeper ahead with food. |
| 5. | Yes the tiger was looking there at him.        |

6. No, the tiger was not near me.

Sentence Combining with Adverbs

 Two sentences that tell about the same person, place, or thing can be combined by adding an adjective to one sentence.

The caterpillar crawled along the leaf. The caterpillar is fuzzy.

The fuzzy caterpillar crawled along the leaf.

# Combine each pair of sentences by adding an adjective to one sentence. Write the new sentence on the line.

1. A chrysalis hangs from the branch.

The chrysalis is green.

2. A butterfly moves inside the chrysalis.

It is a colorful butterfly.

3. The butterfly splits the chrysalis.

It is an adult butterfly.

4. The butterfly moves its wings.

The wings are strong.

5. Now the butterfly soars into the sky.

The butterfly is lovely.

Sentence Combining with Adverbs

 Two sentences that tell about the same action can be combined by adding an adverb to one sentence.

The butterfly lands on my finger. It lands neatly.

The butterfly lands neatly on my finger.

## Combine each pair of sentences by adding an adverb to one sentence. Write the new sentence on the line.

**1.** We enter the butterfly room.

We enter quietly.

2. A butterfly brushes against my face.

It brushes gently.

3. Tim reaches for a butterfly.

He reaches quickly.

4. The butterfly darts away.

It darts speedily.

5. The butterfly's wings echo through the room.

They echo softly.

| Name | Mechanics    |
|------|--------------|
|      | Wicellallies |

- Use commas to separate three or more words in a series.
- Use a comma after introductory words.
- Use a comma in a compound sentence.
- Use a comma after the greeting and closing of a letter.

### Rewrite the letter on the lines below. Correct any missing commas.

Dear Caroline

How are you? We went to see a special butterfly exhibit and I learned many things. It's in a glass house in a garden. The glass and sun keep the house heated. The butterflies need the warmth. First caterpillars form a chrysalis. They turn into butterflies inside. The butterflies split the chrysalis pump their wings and take off. Afterward, they fly around inside the glass house.

| Your friend |
|-------------|
| Tina        |
|             |
|             |
|             |
|             |
|             |
|             |
|             |
|             |
|             |
|             |
|             |
|             |
|             |
|             |
|             |
|             |
|             |
|             |
|             |
|             |

**Proofreading** 

- Two sentences that tell about the same person, place, or thing can be combined by adding an adjective to one sentence.
- Two sentences that tell about the same action can be combined by adding an adverb to one sentence.

## Proofread the paragraph. Find and underline the pairs of sentences that can be combined.

The butterfly swooped down from the sky. It swooped gracefully. It landed on Mom's lilac bush. It landed gently. It was a bush of purple lilacs. I walked over to it. I walked quietly. I wanted to see it up close. The butterfly was mostly yellow. It was a pale yellow. It had black marks around the edges of its wings. The wings looked like they were made of velvet feathers. They looked soft. I sketched the butterfly. I quickly sketched. Then I went inside and looked it up. It was a Tiger Swallowtail.

### **Writing Activity**

| Rewrite the paragraph with the combined sentences. |  |  |  |  |
|--|--|--|--|--|
|  |  |  |  |  |
|  |  |  |  |  |
|  |  |  |  |  |
|  |  |  |  |  |
|  |  |  |  |  |
|  |  |  |  |  |
|  |  |  |  |  |
|  |  |  |  |  |
|  |  |  |  |  |

Name\_\_\_\_\_

Test: Sentence Combining with Adjectives and Adverbs

Underline the adjective that can be used to combine each pair of sentences. Then combine the sentences.

- **1.** Jeff ran from the bumblebee. It was a furry bumblebee.
- **2.** Jane watched the ants. They were busy ants.
- **3.** The butterfly beat its wings. They were strong wings.
- **4.** The butterfly landed on a branch. It was a thin branch.
- **5.** It searched the sky for birds. The birds are hungry.

Underline the adverb that can be used to combine each pair of sentences. Then combine the sentences.

- **6.** The firefly glowed. It glowed brightly.
- **7.** The dragonfly hummed. It hummed loudly.
- **8.** The breeze blew over the pond. The breeze blew gently.

Review: Sentence Combining with Adjectives and Adverbs

- Two sentences that tell about the same person, place, or thing can be combined by adding an adjective to one sentence.
- Two sentences that tell about the same action can be combined by adding an adverb to one sentence.

#### **Mechanics**

- Use a comma between the name of a city and a state.
- Use a comma between the day and the year in a date.
- Use commas to separate three or more words in a series.
- Use a comma after introductory words.
- Use a comma in a compound sentence.
- Use a comma after the greeting and closing of a letter.

Read the letter. On a separate sheet of paper, rewrite the letter and put commas where they belong. Also, write each pair of underlined sentences as one sentence.

> 2 Birch Street Locust Grove MA 02134 March 24 2006

Dear Aunt Keri

A butterfly flew into my room. It was black and orange. The butterfly was beautiful. It fluttered around the room. It fluttered quickly. It landed on the desk the chair and my hand! Finally it flew out the window. I am sending you a picture I drew of me and the butterfly.

Well I hope to see you soon.

Love Maria

## Read the passages and look at the underlined parts. Is there a better way to write each part? If there is, which is the better way? Mark your answer.

I decided to change my room. (1) The walls were an dull green. I picked out new paint. Now my room is bright blue. I had too much stuff on the floor. I moved my furniture. I put up new shelves. (2) It has most space for playing. I like it a lot better now.

- **1. A** The walls, they were a green.
  - **B** The walls were a green dull.
  - C The walls were a dull green.
  - **D** No mistake
- 2. E It has more space for playing.
  - **F** It has more playing.
  - G It has space for most playing.
  - H No mistake

Everyone thinks my brothers and I are exactly alike. However, that's not true at all. Jake is an inch taller than I am. (3) Sam's hair is light than Jake's. Jake is good at every sport. Sam likes math. (4) As for me, well, I'm the funniest by far!

- 3. A Sam's hair is lightter than Jake's.
  - B Sam's hair is lighter than Jake's.
  - C Sam's hair is lightest than Jake's.
  - **D** No mistake.
- 4. E As for me, well, I'm the funnier by far!
  - F As for me, well, I'm the funnyest by far!
  - G As for me, well, I'm the funnyiest by far!
  - H No mistake.

- (5) <u>I usual take my dog Star for a walk every morning.</u> I say hi to all my neighbors. Star stops to play with other dogs who are also out walking. When he sees a butterfly or a bird, he jumps into the air. (6) <u>He twists sudden and turns and barks.</u> Then he rolls around on the grass. He's a very funny dog.
- 5. A I take usual my dog Star for a walk a morning.
  - **B** I usually take my dog Star for a walk every morning.
  - **C** I take my usual dog Star for a walk yesterday morning.
  - **D** No mistake
- **6. E** He sudden twists and turns and barks.
  - **F** He twists and turns and barks sudden.
  - **G** He twists suddenly and turns and barks.
  - **H** No mistake

Sophie sat down at the piano. (7) She cleared her throat. She cleared it nervously. Then she began to play. (8) The music filled the theater. The music was beautiful. When she finished, she stood up and bowed. Everyone clapped for her.

- **7. A** She cleared her throat nervously.
  - **B** She cleared her throat and nervously.
  - **C** She cleared her throat. It cleared nervously.
  - D No mistake.
- 8. E The beautiful music, in the theater.
  - **F** The beautiful music filled the theater.
  - **G** The music filled the theater and it was beautiful.
  - **H** No mistake.